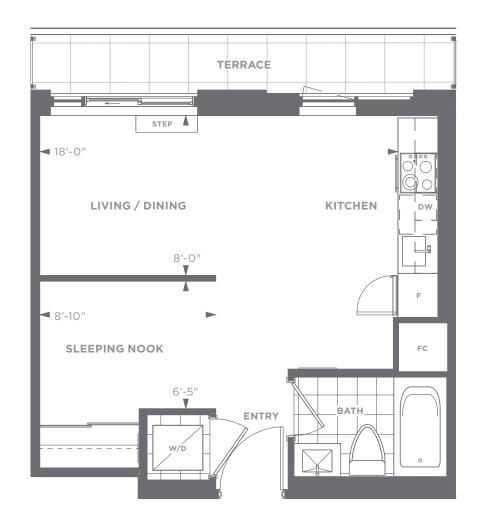


# 9-T

Studio Suite Area: 431 sq. ft. Outdoor Area: 62 sq. ft. Total Area: 493 sq. ft.







## **WEST TOWER**







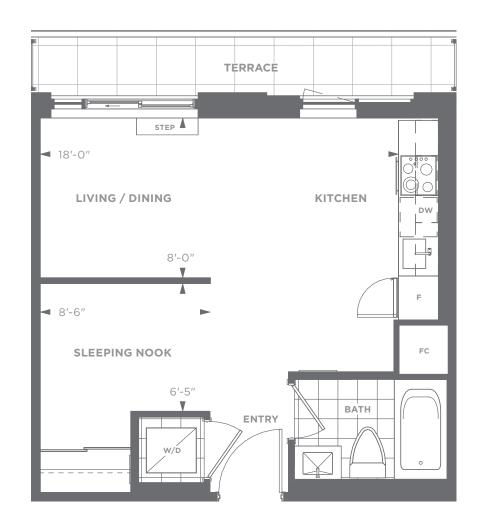
# 10-T

Studio Suite Area: 437 sq. ft. Outdoor Area: 62 sq. ft. Total Area: 499 sq. ft.

WHOLE LIFE CARBON IMPACT

37.4
tonnes CO<sub>2</sub>





## **WEST TOWER**





# Daniels PV2

# WEST TOWER CONDO SUITES

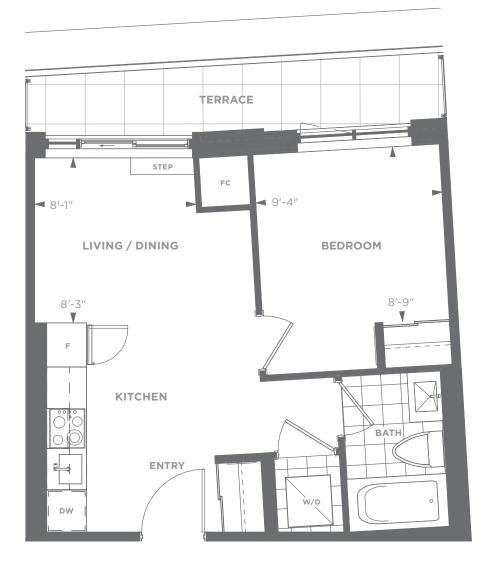
An **EcoUrban** Community

# 11-T

1 Bedroom Suite Area: 450 sq. ft. Outdoor Area: 69 sq. ft. Total Area: 519 sq. ft.







## **WEST TOWER**





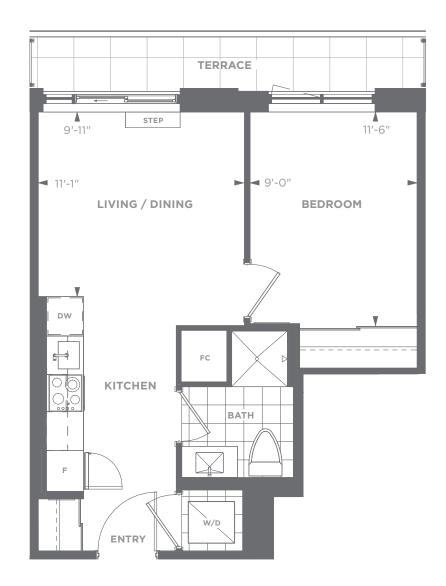


# 6-T

1 Bedroom Suite Area: 478 sq. ft. Outdoor Area: 61 sq. ft. Total Area: 539 sq. ft.







## **WEST TOWER**





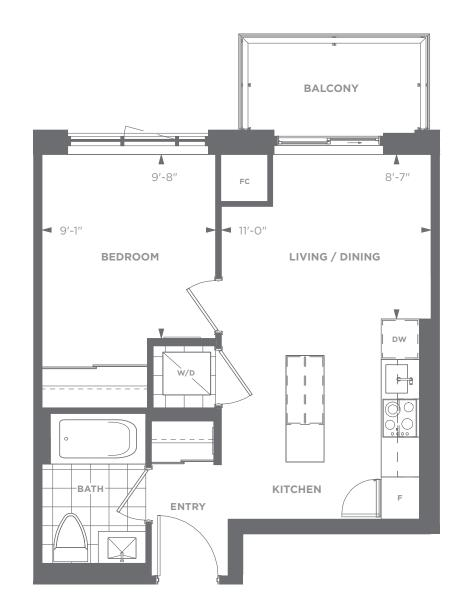


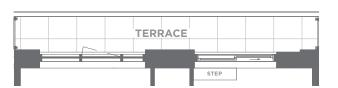
# 3-A

1 Bedroom Suite Area: 485 sq. ft. Outdoor Area: 43 sq. ft. Total Area: 528 sq. ft.









LEVEL 11 SUITE AREA: 485 sq. ft. OUTDOOR AREA: 57 sq. ft. TOTAL AREA: 542 sq. ft.







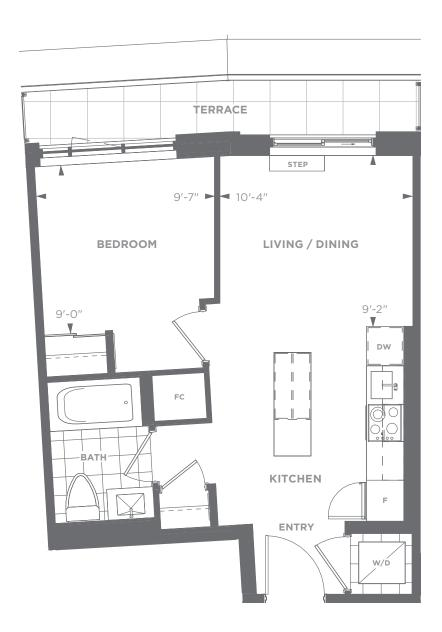


# 4-T

1 Bedroom Suite Area: 488 sq. ft. Outdoor Area: 62 sq. ft. Total Area: 550 sq. ft.

WHOLE LIFE CARBON IMPACT
41.8
tonnes CO<sub>2</sub>





## **WEST TOWER**





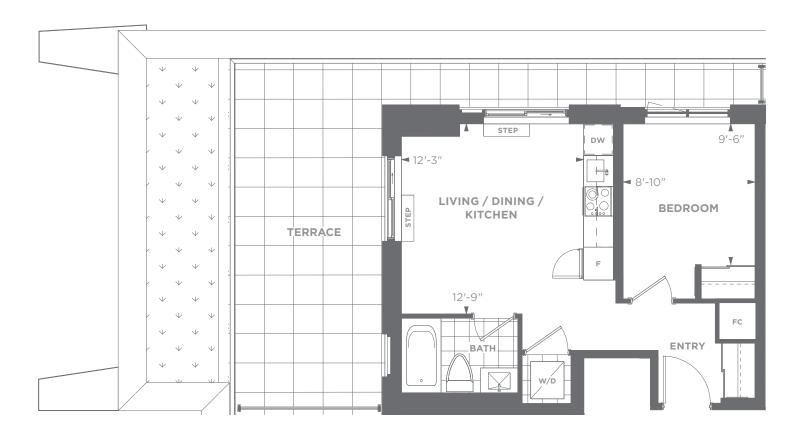


# 8-T

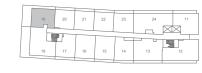
1 Bedroom Suite Area: 505 sq. ft. Outdoor Area: 305 sq. ft. Total Area: 810 sq. ft.







## **WEST TOWER**





# Daniels D

An EcoUrban Community

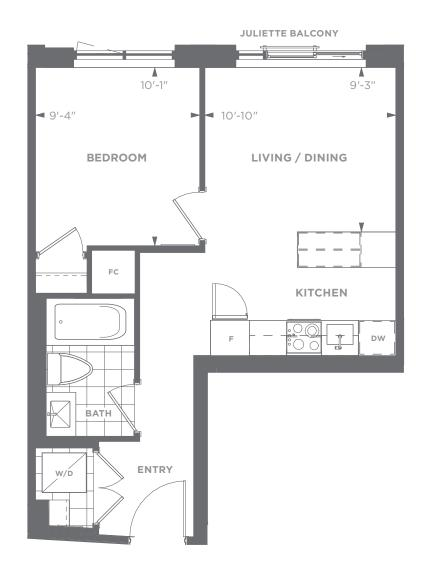
# WEST TOWER CONDO SUITES

# 28-A

1 Bedroom Suite Area: 506 sq. ft. Outdoor Area: 0 sq. ft. Total Area: 506 sq. ft.

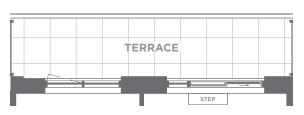
WHOLE LIFE CARBON IMPACT
43.3
tonnes CO2







LEVEL 5-7 SUITE AREA: 506 sq. ft. OUTDOOR AREA: 40 sq. ft. TOTAL AREA: 546 sq. ft.



LEVEL 4 SUITE AREA: 506 sq. ft. OUTDOOR AREA: 101 sq. ft. TOTAL AREA: 607 sq. ft.



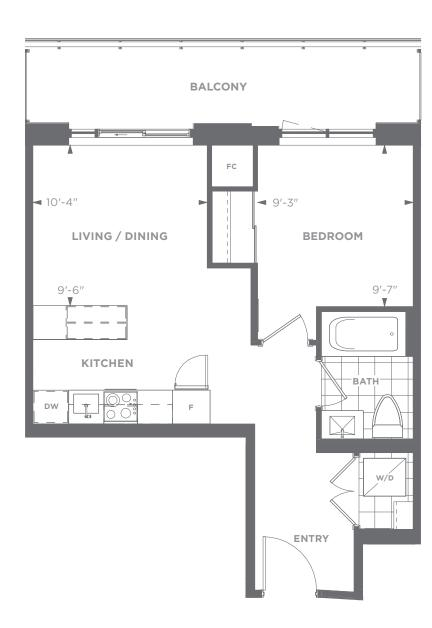


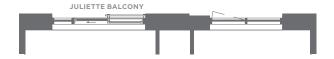
# 15-B

1 Bedroom Suite Area: 535 sq. ft. Outdoor Area: 111 sq. ft. Total Area: 646 sq. ft.

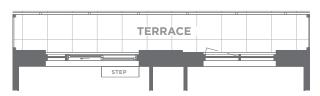
WHOLE LIFE CARBON IMPACT
45.8
tonnes CO2



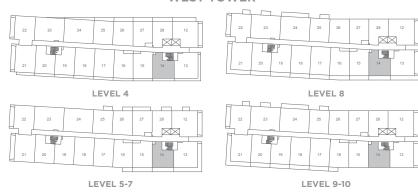




LEVEL 9-10 SUITE AREA: 535 sq. ft. OUTDOOR AREA: 0 sq. ft. TOTAL AREA: 535 sq. ft.



LEVEL 4 SUITE AREA: 535 sq. ft. OUTDOOR AREA: 69 sq. ft. TOTAL AREA: 604 sq. ft.



# Daniels

An **EcoUrban** Community

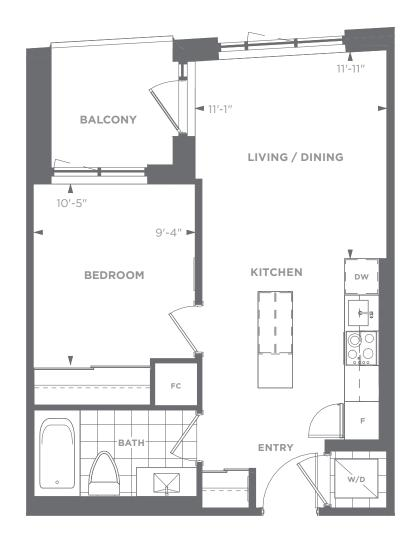
# WEST TOWER CONDO SUITES

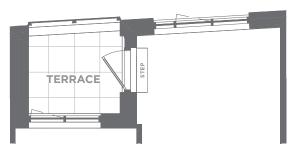
# 39-A

1 Bedroom Suite Area: 540 sq. ft. Outdoor Area: 51 sq. ft. Total Area: 591 sq. ft.









LEVEL 2 SUITE AREA: 540 sq. ft. OUTDOOR AREA: 50 sq. ft. TOTAL AREA: 590 sq. ft.







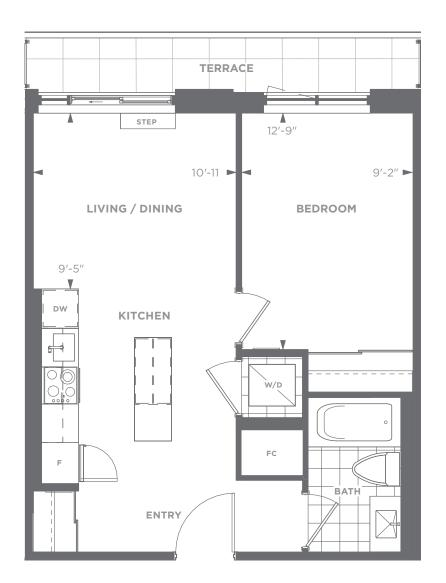


# 5-T

1 Bedroom Suite Area: 541 sq. ft. Outdoor Area: 61 sq. ft. Total Area: 602 sq. ft.







## **WEST TOWER**





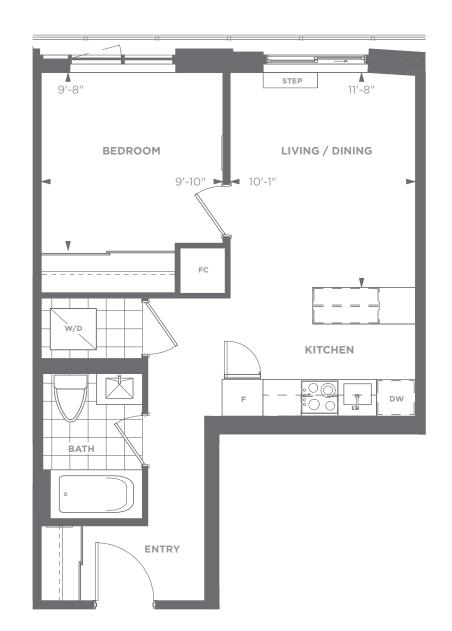


# 19-B

1 Bedroom Suite Area: 547 sq. ft. Outdoor Area: 0 sq. ft. Total Area: 547 sq. ft.













# **Daniels**

# MPV2

An **EcoUrban** Community

# WEST TOWER CONDO SUITES

# 20-B

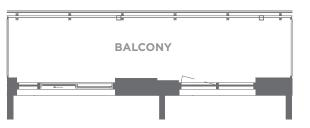
1 Bedroom Suite Area: 552 sq. ft. Outdoor Area: 0 sq. ft. Total Area: 552 sq. ft.

WHOLE LIFE CARBON IMPACT

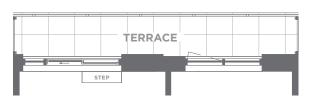
47.2
tonnes CO2







LEVEL 8-10 SUITE AREA: 552 sq. ft. OUTDOOR AREA: 101 sq. ft. TOTAL AREA: 653 sq. ft.



LEVEL 4 SUITE AREA: 552 sq. ft. OUTDOOR AREA: 63 sq. ft. TOTAL AREA: 615 sq. ft.





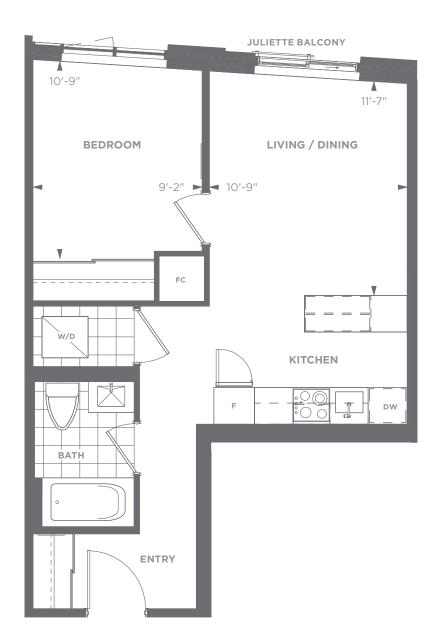
# 19-A

1 Bedroom Suite Area: 558 sq. ft. Outdoor Area: 0 sq. ft. Total Area: 558 sq. ft.

WHOLE LIFE CARBON IMPACT

47.8
tonnes CO2











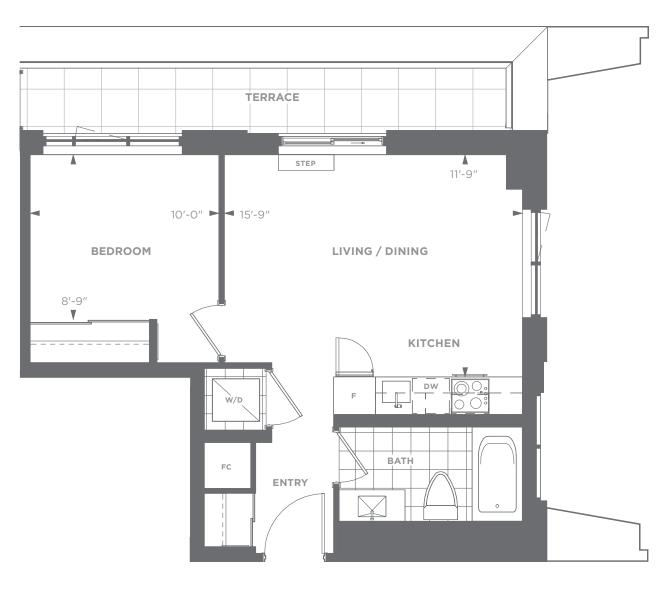
# 1-T

1 Bedroom Suite Area: 559 sq. ft. Outdoor Area: 87 sq. ft. Total Area: 646 sq. ft.

WHOLE LIFE CARBON IMPACT

47.8
tonnes CO<sub>2</sub>





## **WEST TOWER**





# Daniels MP 2

An EcoUrban Community

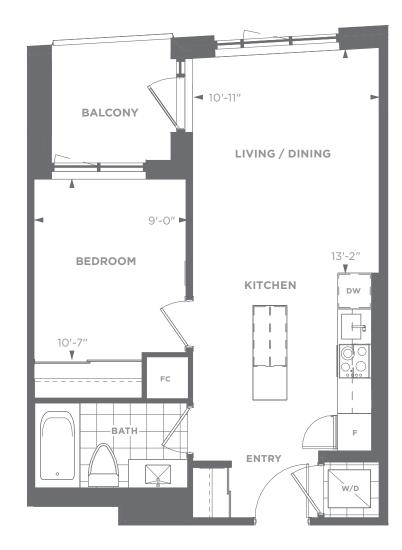
# WEST TOWER CONDO SUITES

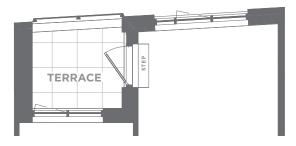
# 40-A

1 Bedroom Suite Area: 561 sq. ft. Outdoor Area: 51 sq. ft. Total Area: 612 sq. ft.

WHOLE LIFE CARBON IMPACT
48.0
tonnes CO2







LEVEL 2 SUITE AREA: 561 sq. ft. OUTDOOR AREA: 50 sq. ft. TOTAL AREA: 611 sq. ft.









# 4-A

1 Bedroom Suite Area: 564 sq. ft. Outdoor Area: 31 sq. ft. Total Area: 595 sq. ft.

WHOLE LIFE CARBON IMPACT
48.3
tonnes CO2







LEVEL 11 SUITE AREA: 564 sq. ft. OUTDOOR AREA: 82 sq. ft. TOTAL AREA: 646 sq. ft.







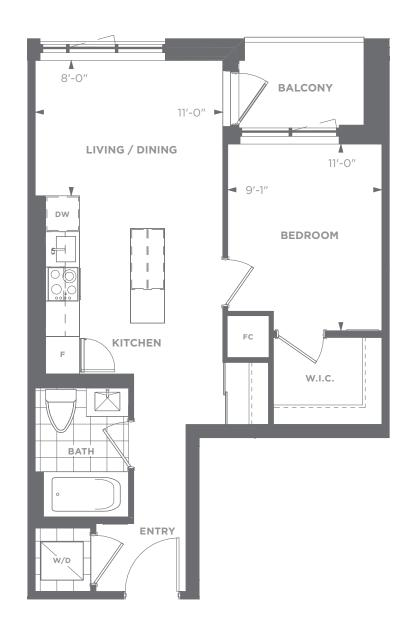


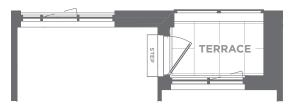
# 30-A

1 Bedroom Suite Area: 567 sq. ft. Outdoor Area: 36 sq. ft. Total Area: 603 sq. ft.









LEVEL 2 SUITE AREA: 567 sq. ft. OUTDOOR AREA: 36 sq. ft. TOTAL AREA: 603 sq. ft.







# Daniels P P P

# EAST TOWER CONDO SUITES

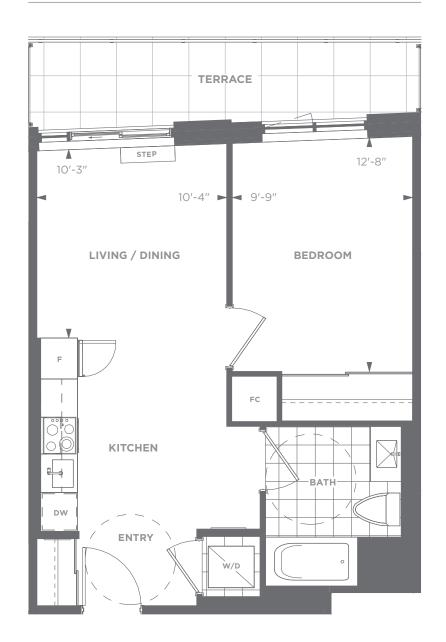
An **EcoUrban** Community

# 7-AT (BF)

1 Bedroom Suite Area: 567 sq. ft. Outdoor Area: 93 sq. ft. Total Area: 660 sq. ft.

WHOLE LIFE CARBON IMPACT
48.5
tonnes CO2













An **EcoUrban** Community

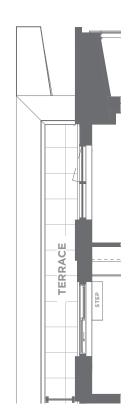
# 5-A

1 Bedroom Suite Area: 576 sq. ft. Outdoor Area: 93 sq. ft. Total Area: 669 sq. ft.

WHOLE LIFE CARBON IMPACT tonnes CO<sub>2</sub>







LEVEL 11 SUITE AREA: 576 sq. ft. OUTDOOR AREA: 150 sq. ft. TOTAL AREA: 726 sq. ft.







# Daniels P P P

# EAST TOWER CONDO SUITES

An **EcoUrban** Community

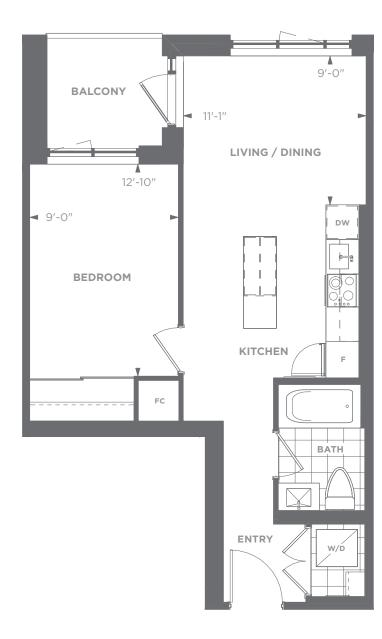
# 22-A

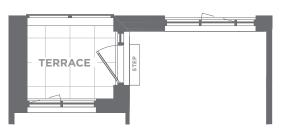
1 Bedroom Suite Area: 589 sq. ft. Outdoor Area: 48 sq. ft. Total Area: 637 sq. ft.

WHOLE LIFE CARBON IMPACT

50.4
tonnes CO2







LEVEL 2 SUITE AREA: 589 sq. ft. OUTDOOR AREA: 47 sq. ft. TOTAL AREA: 636 sq. ft.







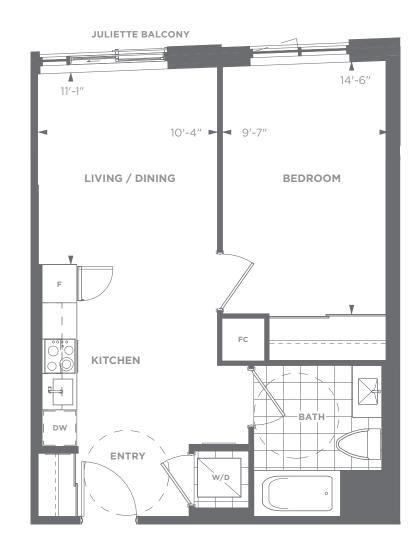


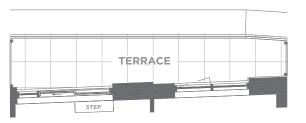
# 7-C (BF)

1 Bedroom Suite Area: 592 sq. ft. Outdoor Area: 0 sq. ft. Total Area: 592 sq. ft.









LEVEL 11 SUITE AREA: 592 sq. ft. OUTDOOR AREA: 76 sq. ft. TOTAL AREA: 668 sq. ft.









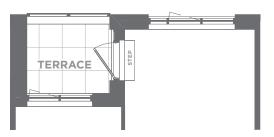
# 45-A

1 Bedroom Suite Area: 599 sq. ft. Outdoor Area: 49 sq. ft. Total Area: 648 sq. ft.









LEVEL 2 SUITE AREA: 599 sq. ft. OUTDOOR AREA: 47 sq. ft. TOTAL AREA: 646 sq. ft.









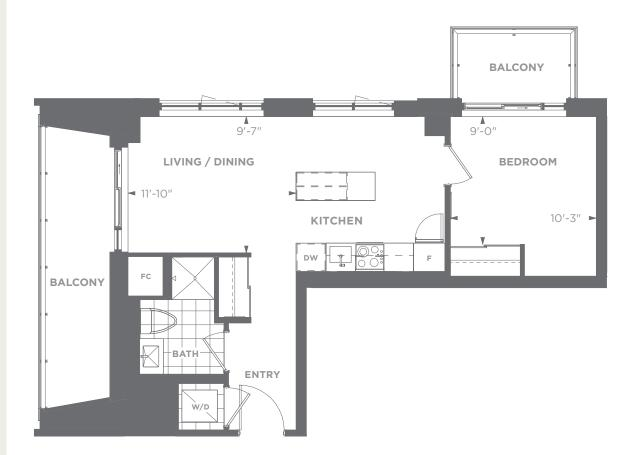
# 1-A

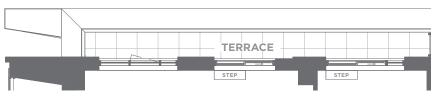
1 Bedroom Suite Area: 613 sq. ft. Outdoor Area: 131 sq. ft. Total Area: 744 sq. ft.

WHOLE LIFE CARBON IMPACT

52.5
tonnes CO2







LEVEL 11 SUITE AREA: 613 sq. ft. OUTDOOR AREA: 179 sq. ft. TOTAL AREA: 792 sq. ft.







# **Daniels**

# **WEST TOWER CONDO SUITES**

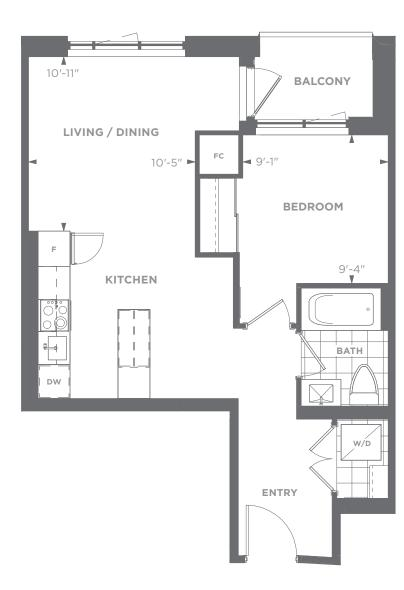
An **EcoUrban** Community

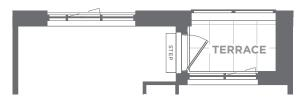
# 31-A

1 Bedroom Suite Area: 615 sq. ft. Outdoor Area: 38 sq. ft. Total Area: 653 sq. ft.

WHOLE LIFE CARBON IMPACT tonnes CO<sub>2</sub>







LEVEL 2 SUITE AREA: 615 sq. ft. OUTDOOR AREA: 35 sq. ft. TOTAL AREA: 650 sq. ft.









# Daniels P An EcoUrban Community

# WEST TOWER CONDO SUITES

# 36-A (BF)

1 Bedroom Suite Area: 621 sq. ft. Outdoor Area: 38 sq. ft. Total Area: 659 sq. ft.

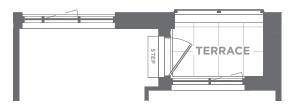
WHOLE LIFE CARBON IMPACT

53.2

tonnes CO<sub>2</sub>







LEVEL 2 SUITE AREA: 621 sq. ft. OUTDOOR AREA: 36 sq. ft. TOTAL AREA: 657 sq. ft.







# Daniels MPV 2

# WEST TOWER CONDO SUITES

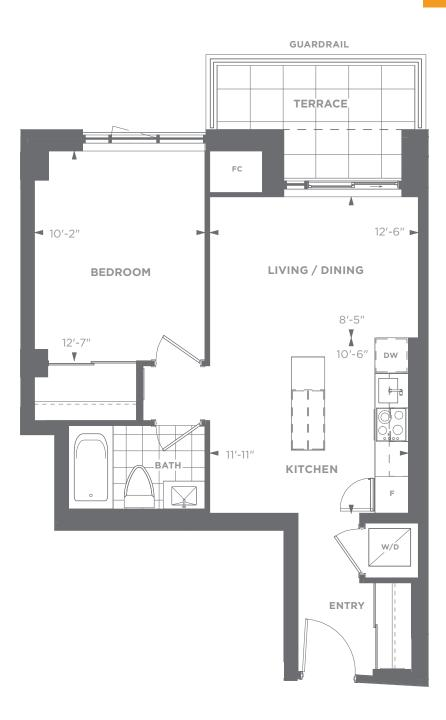
An **EcoUrban** Community

# 47-T

1 Bedroom Suite Area: 622 sq. ft. Outdoor Area: 81 sq. ft. Total Area: 703 sq. ft.













# Daniels MP 2

An EcoUrban Community

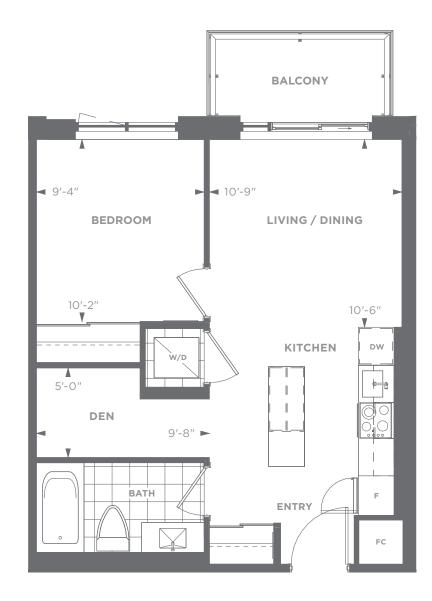
# WEST TOWER CONDO SUITES

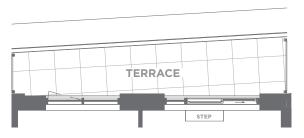
# 25-A

1 Bedroom + Den Suite Area: 542 sq. ft. Outdoor Area: 43 sq. ft. Total Area: 585 sq. ft.

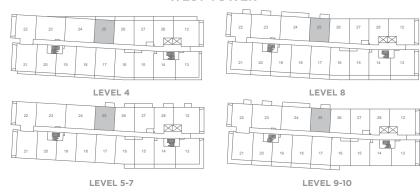








LEVEL 4 SUITE AREA: 542 sq. ft. OUTDOOR AREA: 88 sq. ft. TOTAL AREA: 630 sq. ft.



# Daniels

# MPV2

An **EcoUrban** Community

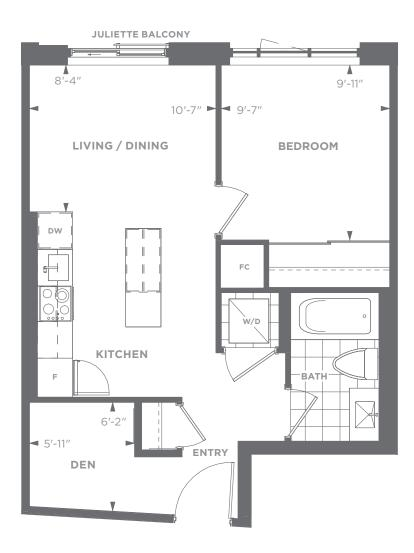
# WEST TOWER CONDO SUITES

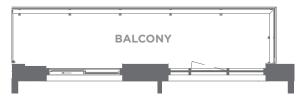
# 27-A

1 Bedroom + Den Suite Area: 547 sq. ft. Outdoor Area: 0 sq. ft. Total Area: 547 sq. ft.

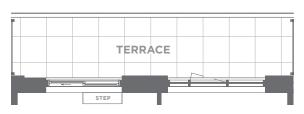
WHOLE LIFE CARBON IMPACT
46.8
tonnes CO2



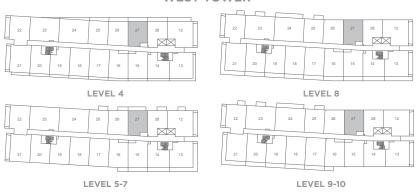




LEVEL 5-7 SUITE AREA: 547 sq. ft. OUTDOOR AREA: 79 sq. ft. TOTAL AREA: 626 sq. ft.



LEVEL 4 SUITE AREA: 547 sq. ft. OUTDOOR AREA: 101 sq. ft. TOTAL AREA: 648 sq. ft.



# **Daniels**



An **EcoUrban** Community

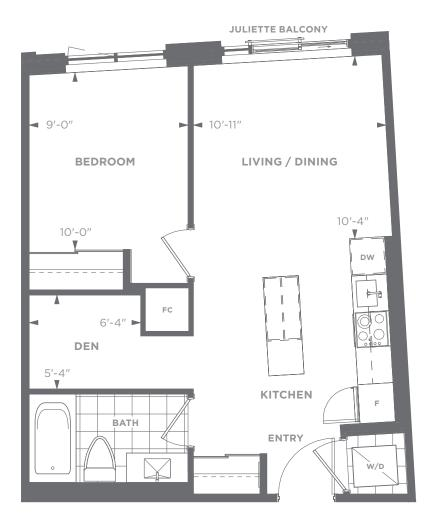
# WEST TOWER CONDO SUITES

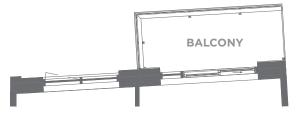
# 26-A

1 Bedroom + Den Suite Area: 563 sq. ft. Outdoor Area: 0 sq. ft. Total Area: 563 sq. ft.

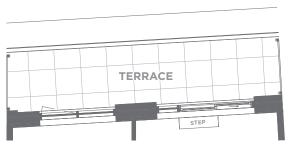
WHOLE LIFE CARBON IMPACT
48.2
tonnes CO2



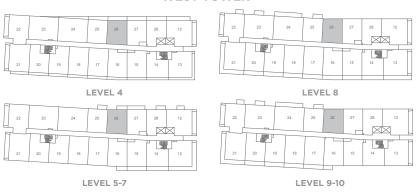




LEVEL 5-7 SUITE AREA: 563 sq. ft. OUTDOOR AREA: 43 sq. ft. TOTAL AREA: 606 sq. ft.



LEVEL 4 SUITE AREA: 563 sq. ft. OUTDOOR AREA: 98 sq. ft. TOTAL AREA: 661 sq. ft.



# Daniels PV2

# WEST TOWER CONDO SUITES

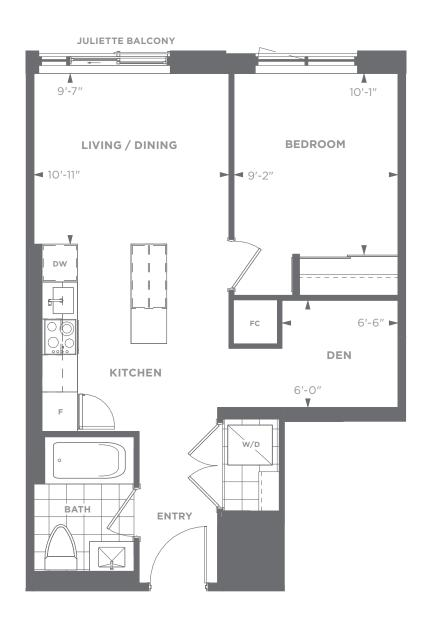
An **EcoUrban** Community

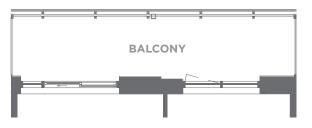
# 19-B

1 Bedroom + Den Suite Area: 577 sq. ft. Outdoor Area: 0 sq. ft. Total Area: 577 sq. ft.

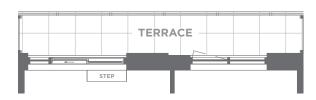
WHOLE LIFE CARBON IMPACT
49.4
tonnes CO2







LEVEL 8-10 SUITE AREA: 577 sq. ft. OUTDOOR AREA: 101 sq. ft. TOTAL AREA: 678 sq. ft.



LEVEL 4 SUITE AREA: 577 sq. ft. OUTDOOR AREA: 63 sq. ft. TOTAL AREA: 640 sq. ft.



# Daniels P P P

An EcoUrban Community

# EAST TOWER CONDO SUITES

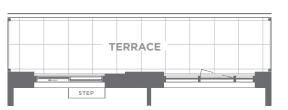
# 12-A

1 Bedroom + Den Suite Area: 579 sq. ft. Outdoor Area: 92 sq. ft. Total Area: 671 sq. ft.

WHOLE LIFE CARBON IMPACT
49.6
tonnes CO2







LEVEL 4 SUITE AREA: 579 sq. ft. OUTDOOR AREA: 101 sq. ft. TOTAL AREA: 680 sq. ft.







# Daniels

An **EcoUrban** Community

# WEST TOWER CONDO SUITES

# 41-A

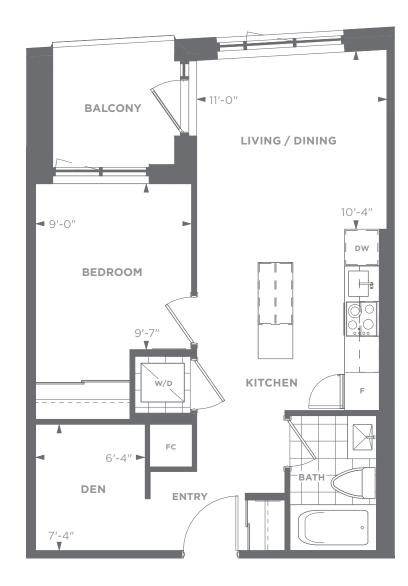
1 Bedroom + Den Suite Area: 593 sq. ft. Outdoor Area: 52 sq. ft. Total Area: 645 sq. ft.

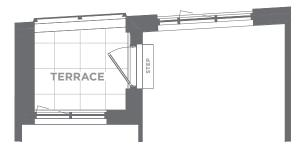
WHOLE LIFE CARBON IMPACT

50.8

tonnes CO2







LEVEL 2 SUITE AREA: 593 sq. ft. OUTDOOR AREA: 50 sq. ft. TOTAL AREA: 643 sq. ft.







# **Daniels**

# MPV2

An **EcoUrban** Community

# WEST TOWER CONDO SUITES

# 17-C

1 Bedroom + Den Suite Area: 593 sq. ft. Outdoor Area: 54 sq. ft. Total Area: 647 sq. ft.

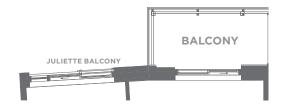
WHOLE LIFE CARBON IMPACT

50.8

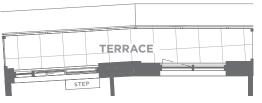
tonnes CO2







LEVEL 9-10 SUITE AREA: 593 sq. ft. OUTDOOR AREA: 48 sq. ft. TOTAL AREA: 641 sq. ft.



LEVEL 4
SUITE AREA: 593 sq. ft.
OUTDOOR AREA: 64 sq. ft.
TOTAL AREA: 657 sq. ft.



LEVEL 8
SUITE AREA: 593 sq. ft.
OUTDOOR AREA: 104 sq. ft.
TOTAL AREA: 697 sq. ft.





# 16-A

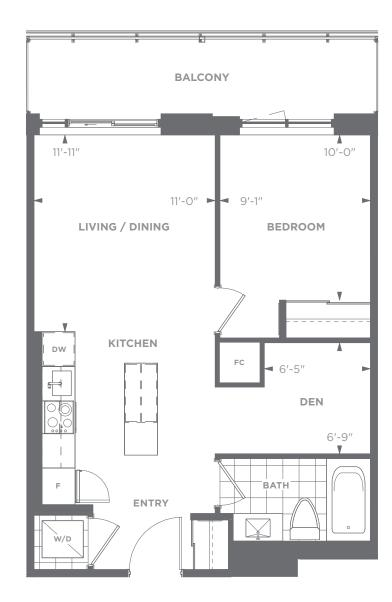
1 Bedroom + Den Suite Area: 594 sq. ft. Outdoor Area: 101 sq. ft. Total Area: 695 sq. ft.

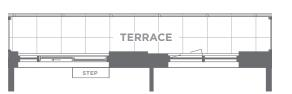
WHOLE LIFE CARBON IMPACT

50.8

tonnes CO2







LEVEL 4 SUITE AREA: 594 sq. ft. OUTDOOR AREA: 63 sq. ft. TOTAL AREA: 657 sq. ft.







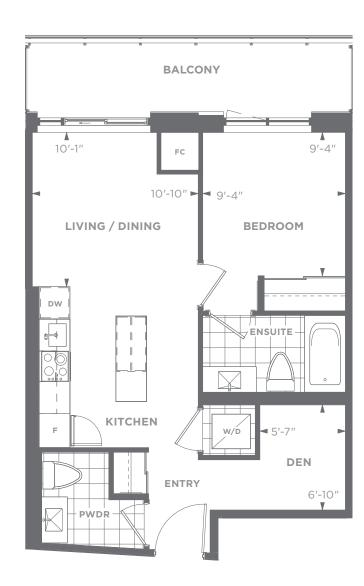


# 16-B

1 Bedroom + Den Suite Area: 597 sq. ft. Outdoor Area: 101 sq. ft. Total Area: 698 sq. ft.

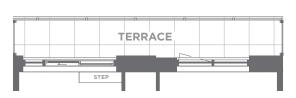








LEVEL 9-10 SUITE AREA: 597 sq. ft. OUTDOOR AREA: 0 sq. ft. TOTAL AREA: 597 sq. ft.



LEVEL 4 SUITE AREA: 597 sq. ft. OUTDOOR AREA: 63 sq. ft. TOTAL AREA: 660 sq. ft.



### Daniels



An EcoUrban Community

### EAST TOWER CONDO SUITES

#### 17-A (BF)

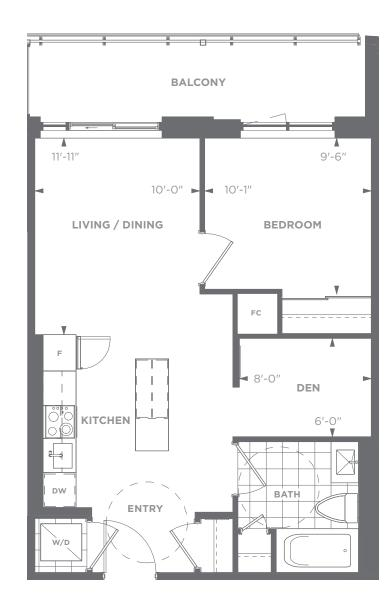
1 Bedroom + Den Suite Area: 599 sq. ft. Outdoor Area: 97 sq. ft. Total Area: 696 sq. ft.

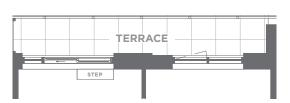
WHOLE LIFE CARBON IMPACT

51.3

tonnes CO<sub>2</sub>







LEVEL 4 SUITE AREA: 599 sq. ft. OUTDOOR AREA: 61 sq. ft. TOTAL AREA: 660 sq. ft.



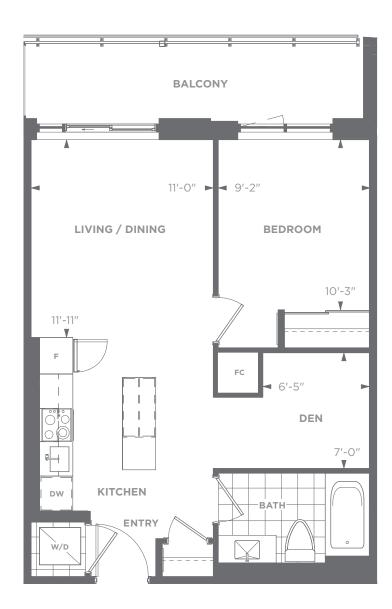


#### 17-B

1 Bedroom + Den Suite Area: 599 sq. ft. Outdoor Area: 97 sq. ft. Total Area: 696 sq. ft.











# Daniels P P P

### WEST TOWER CONDO SUITES

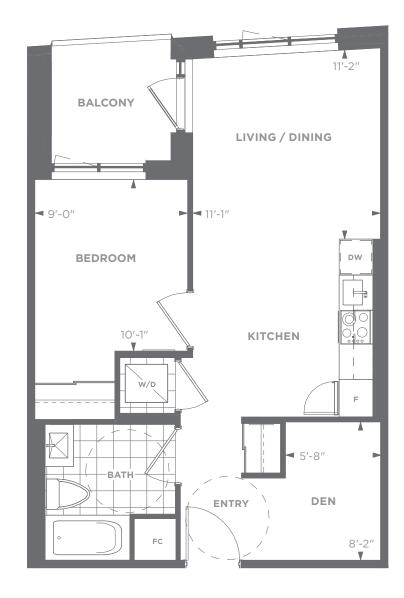
An **EcoUrban** Community

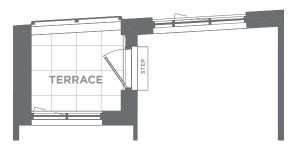
#### 42-A (BF)

1 Bedroom + Den Suite Area: 620 sq. ft. Outdoor Area: 49 sq. ft. Total Area: 669 sq. ft.









LEVEL 2 SUITE AREA: 620 sq. ft. OUTDOOR AREA: 50 sq. ft. TOTAL AREA: 670 sq. ft.







### Daniels

## MPV2

An **EcoUrban** Community

### WEST TOWER CONDO SUITES

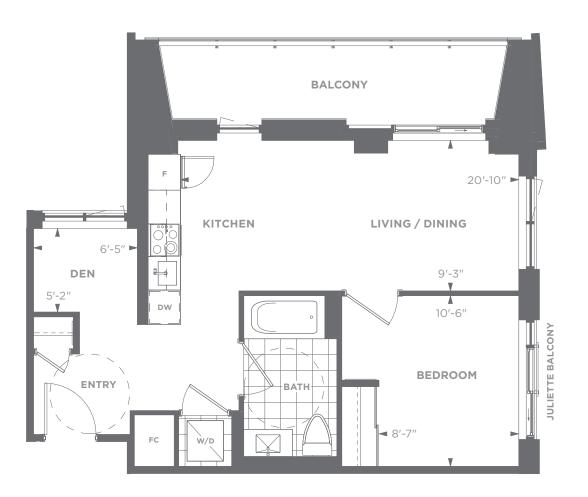
#### 22-B (BF)

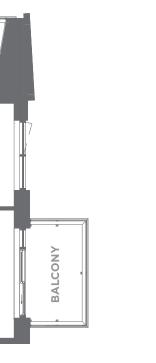
1 Bedroom + Den Suite Area: 643 sq. ft. Outdoor Area: 99 sq. ft. Total Area: 742 sq. ft.

WHOLE LIFE CARBON IMPACT

55.0
tonnes CO2







LEVEL 8-10 SUITE AREA: 643 sq. ft. OUTDOOR AREA: 136 sq. ft. TOTAL AREA: 779 sq. ft.





## Daniels DV 2

### WEST TOWER CONDO SUITES

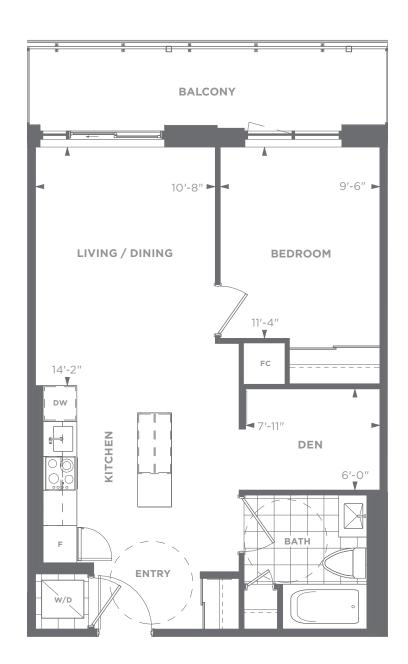
An **EcoUrban** Community

#### 18-A (BF)

1 Bedroom + Den Suite Area: 646 sq. ft. Outdoor Area: 101 sq. ft. Total Area: 747 sq. ft.















#### 18-B

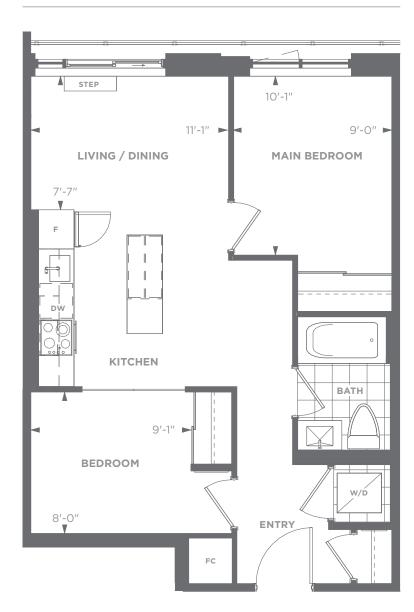
2 Bedroom Suite Area: 629 sq. ft. Outdoor Area: 0 sq. ft. Total Area: 629 sq. ft.

WHOLE LIFE CARBON IMPACT

53.8

tonnes CO<sub>2</sub>











An **EcoUrban** Community

#### 44-A

2 Bedroom Suite Area: 639 sq. ft. Outdoor Area: 49 sq. ft. Total Area: 688 sq. ft.







#### **WEST TOWER**



LEVEL 3



# Daniels MPV 2

An **EcoUrban** Community

### WEST TOWER CONDO SUITES

#### 18-C

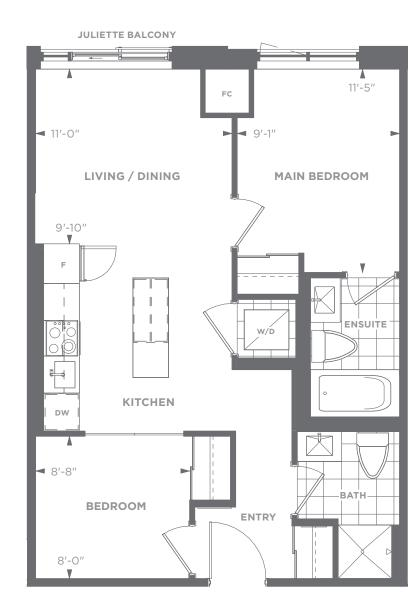
2 Bedroom Suite Area: 646 sq. ft. Outdoor Area: 0 sq. ft. Total Area: 646 sq. ft.

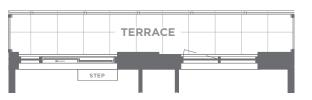
WHOLE LIFE CARBON IMPACT

55.3

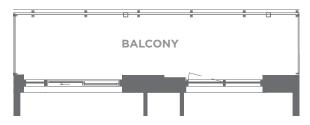
tonnes CO2







LEVEL 4 SUITE AREA: 646 sq. ft. OUTDOOR AREA: 63 sq. ft. TOTAL AREA: 709 sq. ft.



LEVEL 8 SUITE AREA: 646 sq. ft. OUTDOOR AREA: 101 sq. ft. TOTAL AREA: 747 sq. ft.



LEVEL 4

22 23 24 25 26 27 28 12

21 20 19 18 17 16 15 14 13



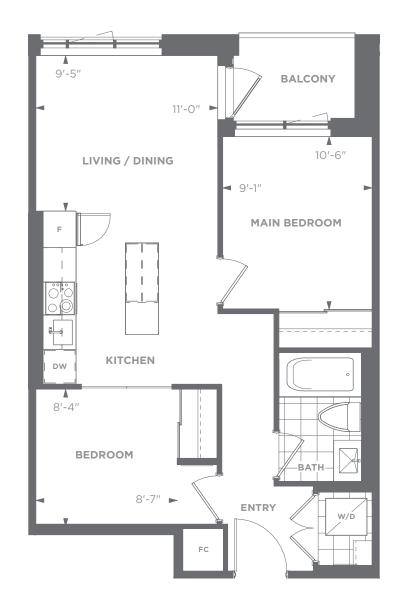


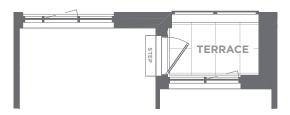
#### 29-A

2 Bedroom Suite Area: 646 sq. ft. Outdoor Area: 36 sq. ft. Total Area: 682 sq. ft.









LEVEL 2 SUITE AREA: 646 sq. ft. OUTDOOR AREA: 36 sq. ft. TOTAL AREA: 682 sq. ft.









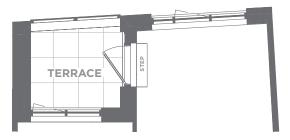
#### 43-A

2 Bedroom Suite Area: 648 sq. ft. Outdoor Area: 52 sq. ft. Total Area: 700 sq. ft.









LEVEL 2 SUITE AREA: 648 sq. ft. OUTDOOR AREA: 49 sq. ft. TOTAL AREA: 697 sq. ft.







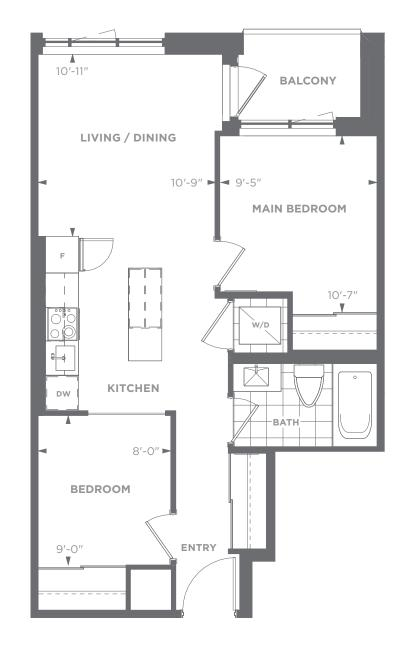


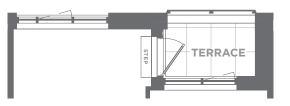
#### 35-A

2 Bedroom Suite Area: 652 sq. ft. Outdoor Area: 35 sq. ft. Total Area: 687 sq. ft.









LEVEL 2 SUITE AREA: 652 sq. ft. OUTDOOR AREA: 36 sq. ft. TOTAL AREA: 688 sq. ft.







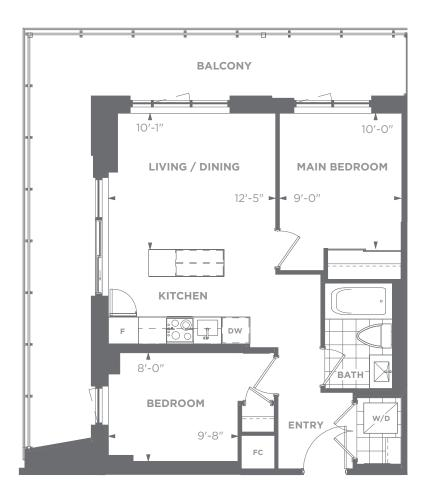


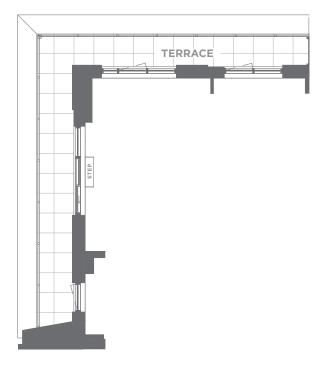
#### 15-A

2 Bedroom Suite Area: 652 sq. ft. Outdoor Area: 253 sq. ft. Total Area: 905 sq. ft.









LEVEL 4 SUITE AREA: 652 sq. ft. OUTDOOR AREA: 165 sq. ft. TOTAL AREA: 817 sq. ft.







### **Daniels**



An **EcoUrban** Community

#### **WEST TOWER CONDO SUITES**

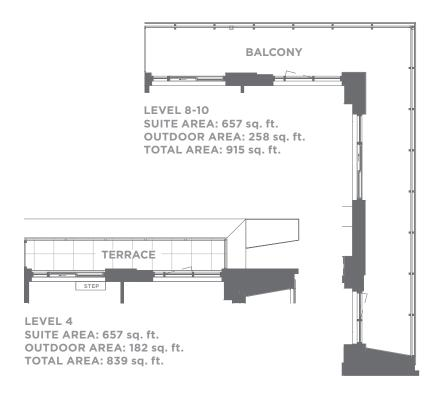
#### 21-B

2 Bedroom Suite Area: 657 sq. ft. Outdoor Area: 122 sq. ft. Total Area: 779 sq. ft.

**WHOLE LIFE** CARBON IMPACT tonnes CO<sub>2</sub>











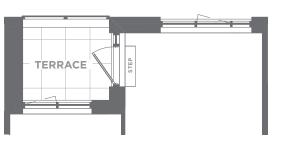
#### 23-A

2 Bedroom Suite Area: 658 sq. ft. Outdoor Area: 48 sq. ft. Total Area: 706 sq. ft.









LEVEL 2 SUITE AREA: 658 sq. ft. OUTDOOR AREA: 47 sq. ft. TOTAL AREA: 705 sq. ft.







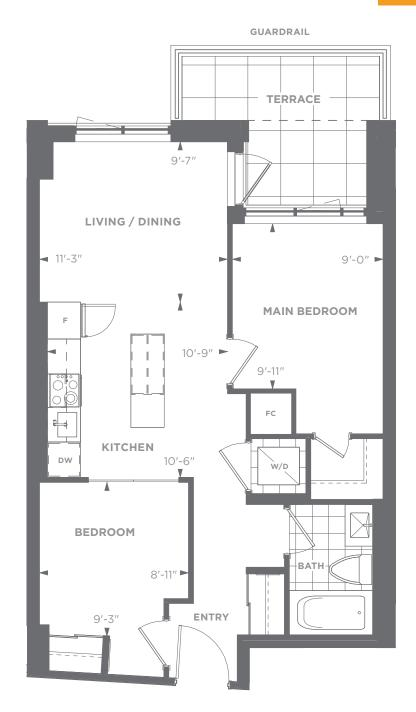


#### 48-T

2 Bedroom Suite Area: 659 sq. ft. Outdoor Area: 97 sq. ft. Total Area: 756 sq. ft.













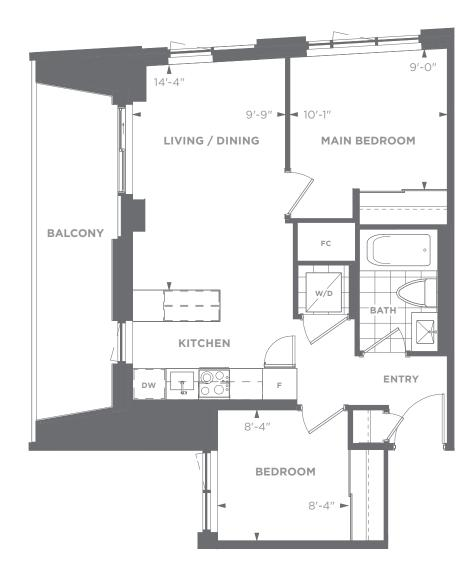



#### 38-A

2 Bedroom Suite Area: 660 sq. ft. Outdoor Area: 106 sq. ft. Total Area: 766 sq. ft.









LEVEL 2 SUITE AREA: 660 sq. ft. OUTDOOR AREA: 105 sq. ft. TOTAL AREA: 765 sq. ft.







# Daniels MP 2

### WEST TOWER CONDO SUITES

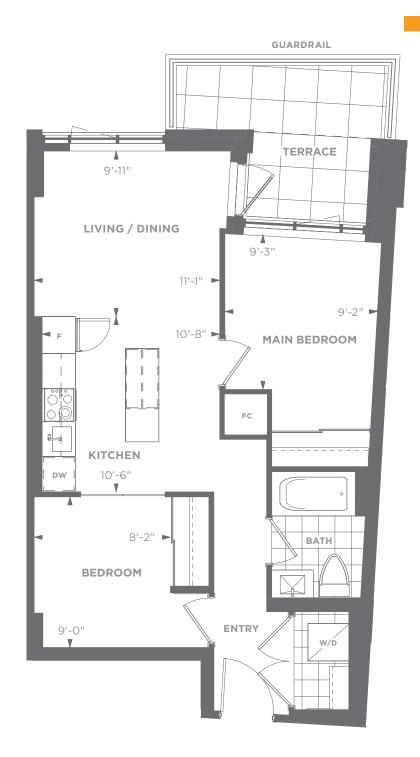
An **EcoUrban** Community

#### 49-T

2 Bedroom Suite Area: 661 sq. ft. Outdoor Area: 104 sq. ft. Total Area: 765 sq. ft.















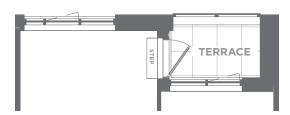
#### 28-A

2 Bedroom Suite Area: 662 sq. ft. Outdoor Area: 36 sq. ft. Total Area: 698 sq. ft.









LEVEL 2 SUITE AREA: 662 sq. ft. OUTDOOR AREA: 36 sq. ft. TOTAL AREA: 698 sq. ft.









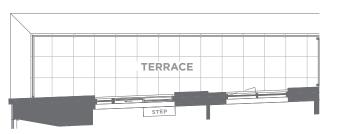
#### 6-A

2 Bedroom Suite Area: 663 sq. ft. Outdoor Area: 101 sq. ft. Total Area: 764 sq. ft.









LEVEL 11 SUITE AREA: 663 sq. ft. OUTDOOR AREA: 240 sq. ft. TOTAL AREA: 903 sq. ft.







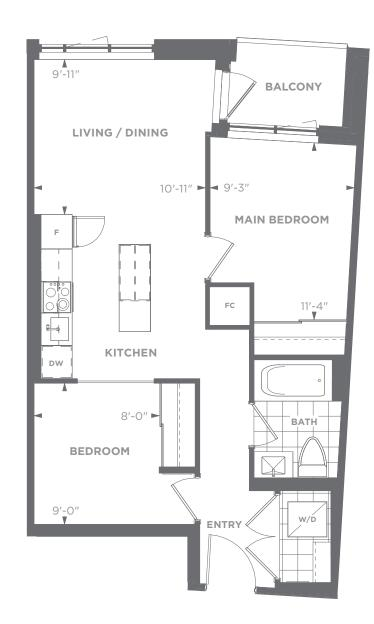


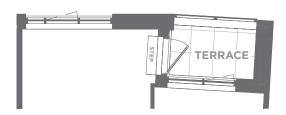
#### 33-A

2 Bedroom Suite Area: 665 sq. ft. Outdoor Area: 38 sq. ft. Total Area: 703 sq. ft.









LEVEL 2 SUITE AREA: 665 sq. ft. OUTDOOR AREA: 35 sq. ft. TOTAL AREA: 700 sq. ft.









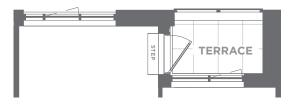
#### **32-A**

2 Bedroom Suite Area: 667 sq. ft. Outdoor Area: 38 sq. ft. Total Area: 705 sq. ft.









LEVEL 2 SUITE AREA: 667 sq. ft. OUTDOOR AREA: 35 sq. ft. TOTAL AREA: 702 sq. ft.









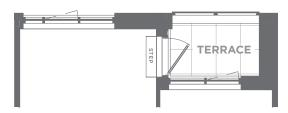
#### 28-B

2 Bedroom Suite Area: 667 sq. ft. Outdoor Area: 36 sq. ft. Total Area: 703 sq. ft.









LEVEL 2 SUITE AREA: 667 sq. ft. OUTDOOR AREA: 36 sq. ft. TOTAL AREA: 703 sq. ft.







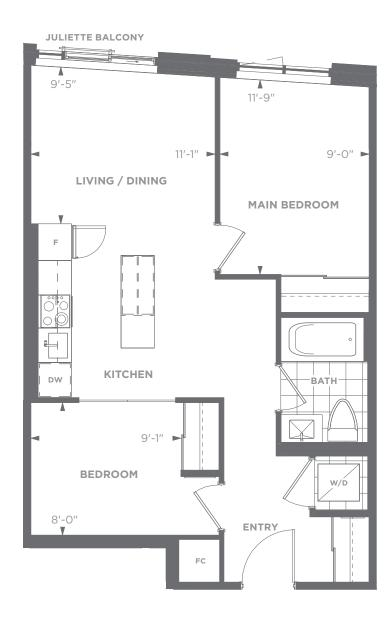


#### 18-A

2 Bedroom Suite Area: 671 sq. ft. Outdoor Area: 0 sq. ft. Total Area: 671 sq. ft.













#### 24-A

2 Bedroom Suite Area: 672 sq. ft. Outdoor Area: 48 sq. ft. Total Area: 720 sq. ft.

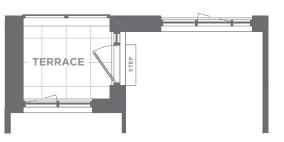
WHOLE LIFE CARBON IMPACT

57.5

tonnes CO<sub>2</sub>







LEVEL 2 SUITE AREA: 672 sq. ft. OUTDOOR AREA: 47 sq. ft. TOTAL AREA: 719 sq. ft.









#### 8-A (BF)

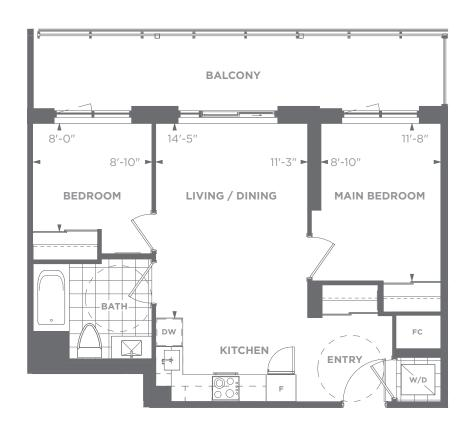
2 Bedroom Suite Area: 675 sq. ft. Outdoor Area: 166 sq. ft. Total Area: 841 sq. ft.

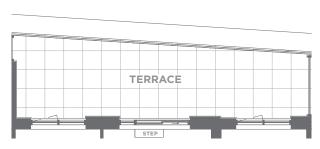
WHOLE LIFE CARBON IMPACT

57.8

tonnes CO<sub>2</sub>







LEVEL 11
SUITE AREA: 675 sq. ft.
OUTDOOR AREA: 236 sq. ft.
TOTAL AREA: 911 sq. ft.







#### **Daniels**



An EcoUrban Community

### WEST TOWER CONDO SUITES

#### 14-B

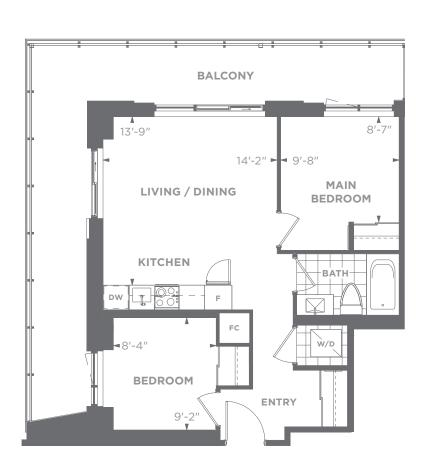
2 Bedroom Suite Area: 685 sq. ft. Outdoor Area: 255 sq. ft. Total Area: 940 sq. ft.

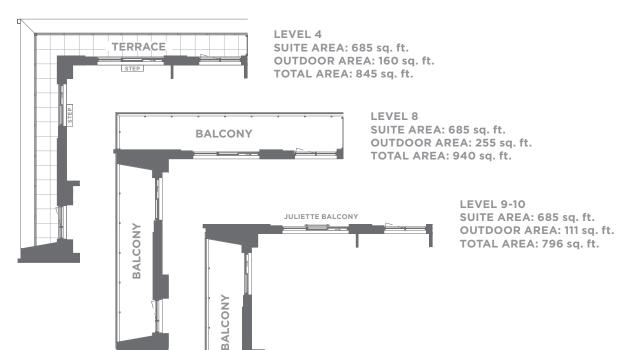
WHOLE LIFE CARBON IMPACT

58.6

tonnes CO2











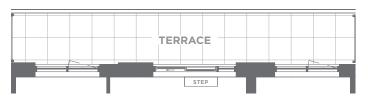
#### 13-A

2 Bedroom Suite Area: 701 sq. ft. Outdoor Area: 49 sq. ft. Total Area: 750 sq. ft.









LEVEL 4 SUITE AREA: 701 sq. ft. OUTDOOR AREA: 145 sq. ft. TOTAL AREA: 846 sq. ft.







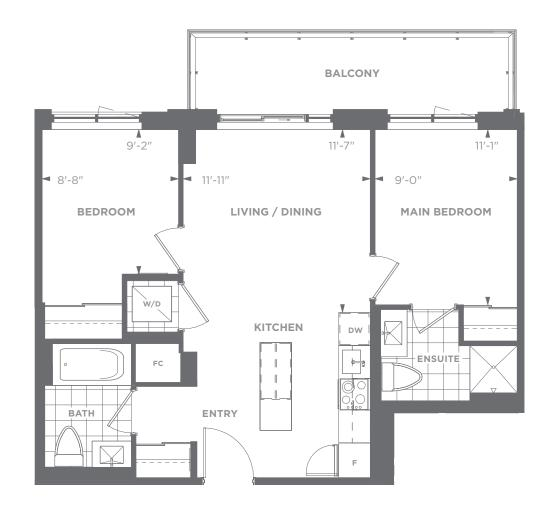


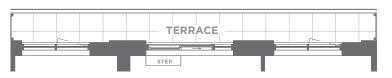
#### 2-A

2 Bedroom Suite Area: 707 sq. ft. Outdoor Area: 94 sq. ft. Total Area: 801 sq. ft.









LEVEL 11 SUITE AREA: 707 sq. ft. OUTDOOR AREA: 82 sq. ft. TOTAL AREA: 789 sq. ft.







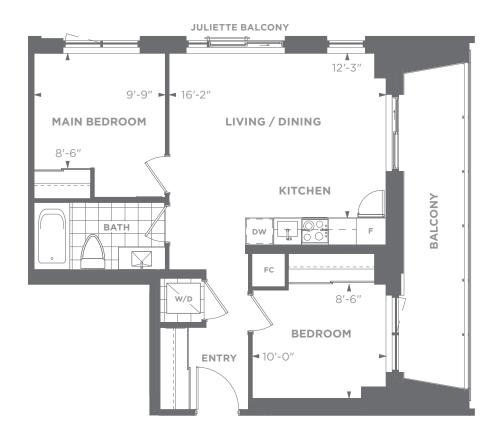


#### 13-A

2 Bedroom Suite Area: 713 sq. ft. Outdoor Area: 113 sq. ft. Total Area: 826 sq. ft.

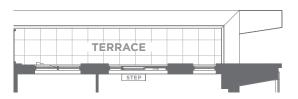
WHOLE LIFE CARBON IMPACT
61.0
tonnes CO2







LEVEL 5-7 SUITE AREA: 713 sq. ft. OUTDOOR AREA: 146 sq. ft. TOTAL AREA: 859 sq. ft.



LEVEL 4
SUITE AREA: 713 sq. ft.
OUTDOOR AREA: 236 sq. ft.
TOTAL AREA: 949 sq. ft.



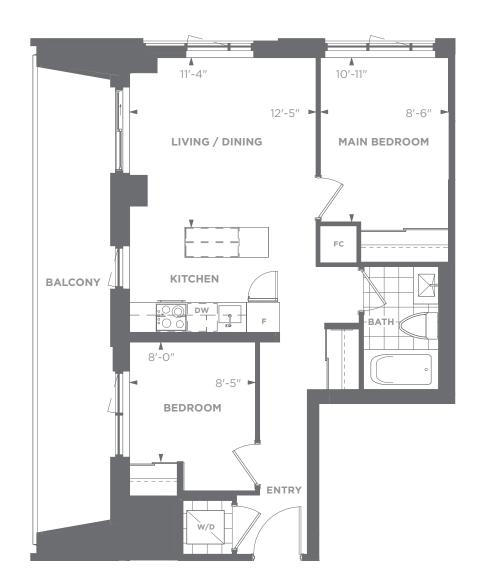


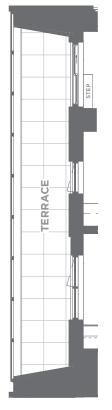
#### 21-A

2 Bedroom Suite Area: 713 sq. ft. Outdoor Area: 155 sq. ft. Total Area: 868 sq. ft.

WHOLE LIFE CARBON IMPACT
61.0
tonnes CO2







LEVEL 2 SUITE AREA: 713 sq. ft. OUTDOOR AREA: 154 sq. ft. TOTAL AREA: 867 sq. ft.







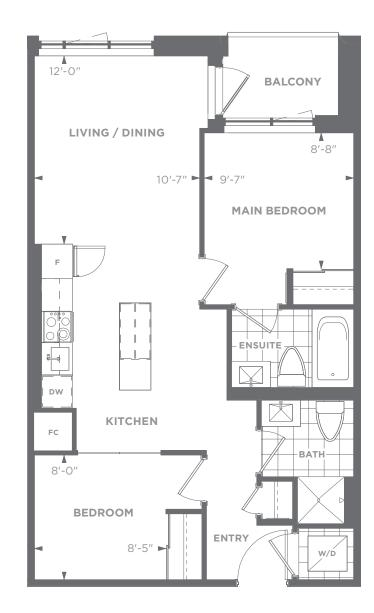


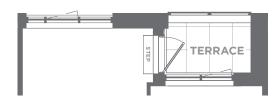
#### 34-A

2 Bedroom Suite Area: 716 sq. ft. Outdoor Area: 38 sq. ft. Total Area: 754 sq. ft.

**WHOLE LIFE CARBON IMPACT** tonnes CO<sub>2</sub>







LEVEL 2 SUITE AREA: 716 sq. ft. OUTDOOR AREA: 35 sq. ft. TOTAL AREA: 751 sq. ft.







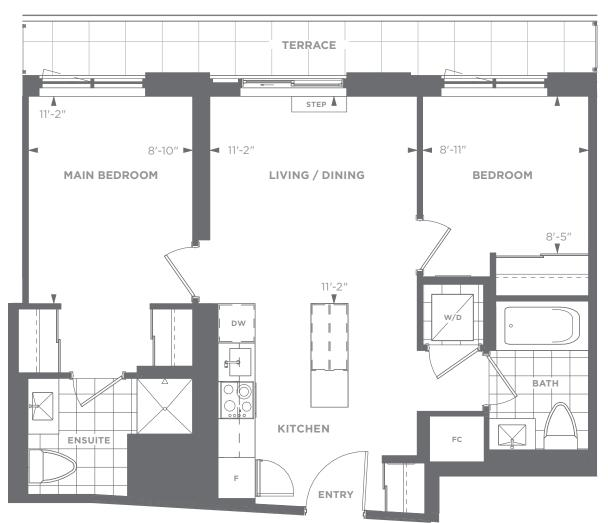


#### 3-T

2 Bedroom Suite Area: 719 sq. ft. Outdoor Area: 89 sq. ft. Total Area: 808 sq. ft.







#### **WEST TOWER**



LEVEL 11





#### 20-A

2 Bedroom Suite Area: 722 sq. ft. Outdoor Area: 116 sq. ft. Total Area: 838 sq. ft.

WHOLE LIFE CARBON IMPACT
61.8
tonnes CO<sub>2</sub>







LEVEL 4
SUITE AREA: 722 sq. ft.
OUTDOOR AREA: 153 sq. ft.
TOTAL AREA: 875 sq. ft.







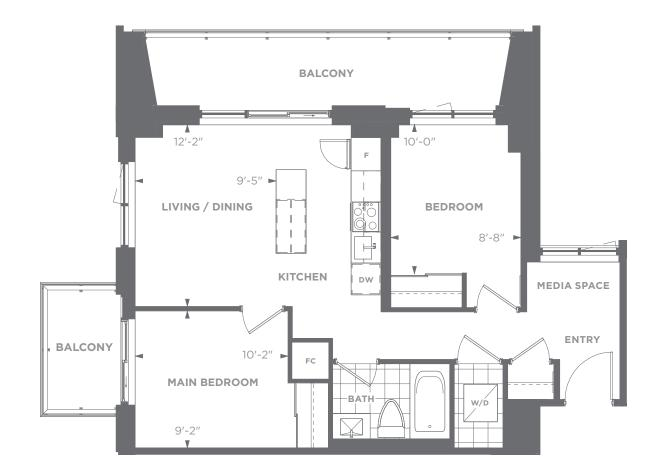


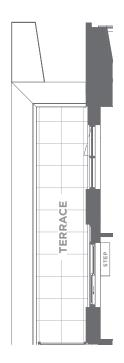
#### 14-A

2 Bedroom Suite Area: 722 sq. ft. Outdoor Area: 154 sq. ft. Total Area: 876 sq. ft.

WHOLE LIFE CARBON IMPACT
61.8
tonnes CO2







LEVEL 4 SUITE AREA: 722 sq. ft. OUTDOOR AREA: 217 sq. ft. TOTAL AREA: 939 sq. ft.







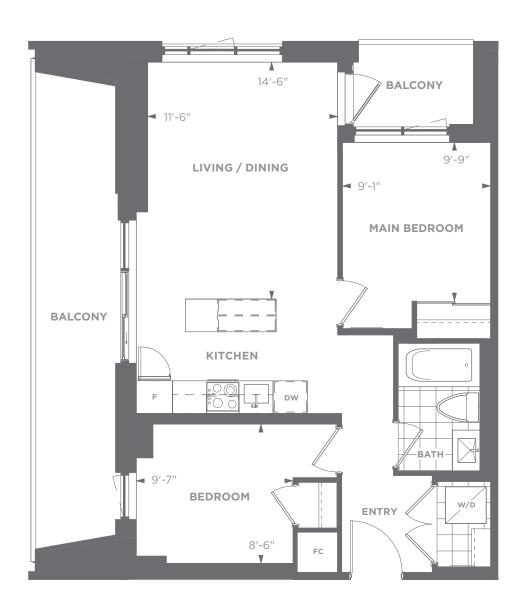



#### 27-A

2 Bedroom Suite Area: 725 sq. ft. Outdoor Area: 181 sq. ft. Total Area: 906 sq. ft.









LEVEL 2 SUITE AREA: 725 sq. ft. OUTDOOR AREA: 180 sq. ft. TOTAL AREA: 905 sq. ft.









#### **7-T**

2 Bedroom Suite Area: 733 sq. ft. Outdoor Area: 416 sq. ft. Total Area: 1,149 sq. ft.

WHOLE LIFE CARBON IMPACT
62.7
tonnes CO2







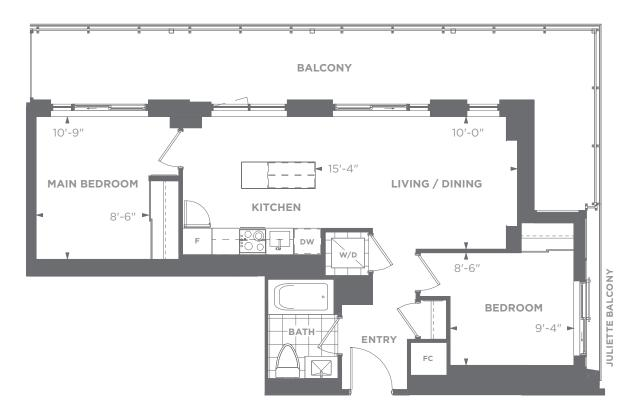


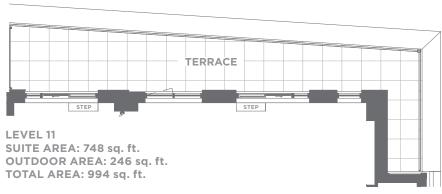
### 9-A

2 Bedroom Suite Area: 748 sq. ft. Outdoor Area: 268 sq. ft. Total Area: 1,016 sq. ft.















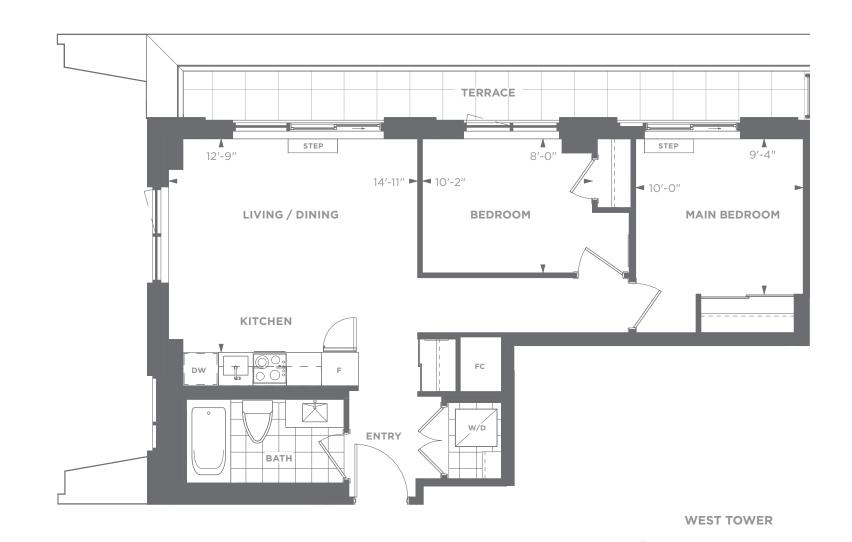


### **2-T**

2 Bedroom Suite Area: 751 sq. ft. Outdoor Area: 108 sq. ft. Total Area: 859 sq. ft.

WHOLE LIFE CARBON IMPACT
64.3
tonnes CO2





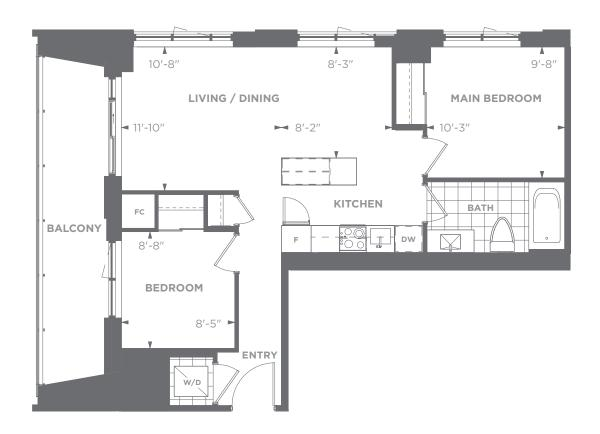


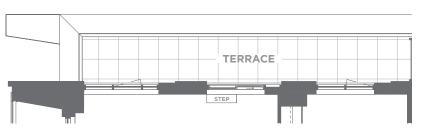
### 10-A

2 Bedroom Suite Area: 765 sq. ft. Outdoor Area: 115 sq. ft. Total Area: 880 sq. ft.









LEVEL 4
SUITE AREA: 765 sq. ft.
OUTDOOR AREA: 271 sq. ft.
TOTAL AREA: 1,036 sq. ft.









### 30-A

2 Bedroom Suite Area: 769 sq. ft. Outdoor Area: 179 sq. ft. Total Area: 948 sq. ft.

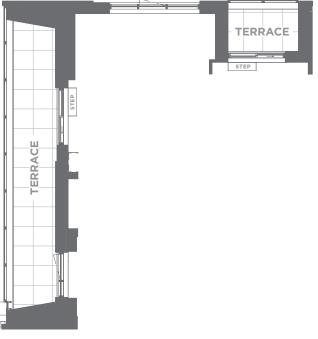
WHOLE LIFE CARBON IMPACT

65.8

tonnes CO2







LEVEL 2 SUITE AREA: 769 sq. ft. OUTDOOR AREA: 178 sq. ft. TOTAL AREA: 947 sq. ft.







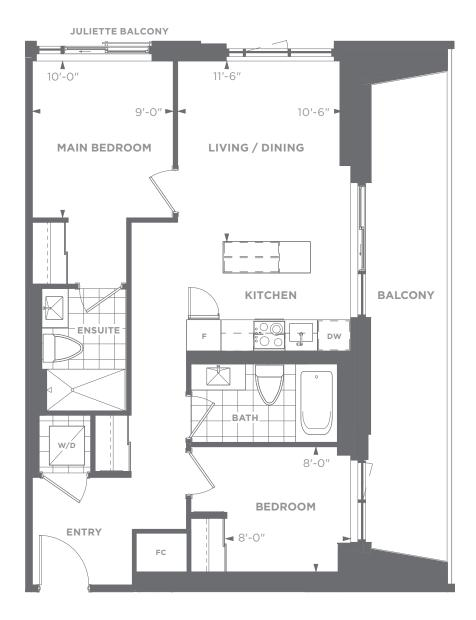


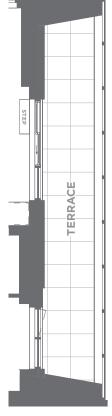
### 37-A

2 Bedroom Suite Area: 774 sq. ft. Outdoor Area: 155 sq. ft. Total Area: 929 sq. ft.









LEVEL 2 SUITE AREA: 774 sq. ft. OUTDOOR AREA: 154 sq. ft. TOTAL AREA: 928 sq. ft.









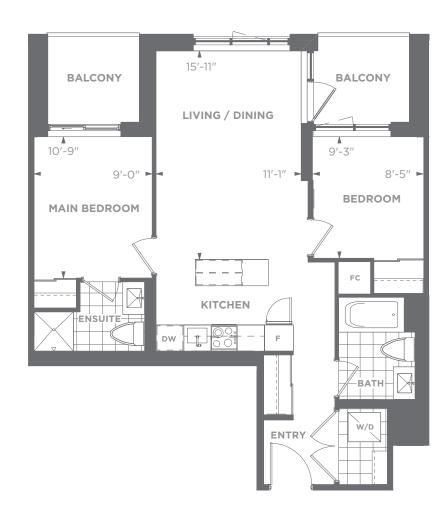
### 25-A

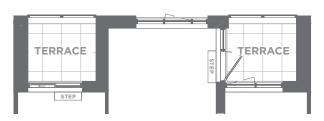
2 Bedroom Suite Area: 788 sq. ft. Outdoor Area: 94 sq. ft. Total Area: 882 sq. ft.

WHOLE LIFE CARBON IMPACT

67.4
tonnes CO<sub>2</sub>







LEVEL 2 SUITE AREA: 788 sq. ft. OUTDOOR AREA: 93 sq. ft. TOTAL AREA: 881 sq. ft.







# Daniels P An EcoUrban Community

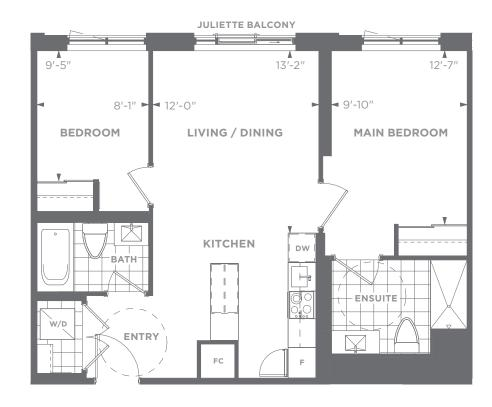
### WEST TOWER CONDO SUITES

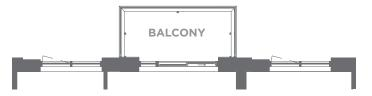
### 23-B (BF)

2 Bedroom Suite Area: 808 sq. ft. Outdoor Area: 0 sq. ft. Total Area: 808 sq. ft.






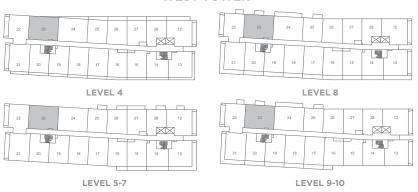




LEVEL 8-10 SUITE AREA: 808 sq. ft. OUTDOOR AREA: 45 sq. ft. TOTAL AREA: 853 sq. ft.



LEVEL 4 SUITE AREA: 808 sq. ft. OUTDOOR AREA: 0 sq. ft. TOTAL AREA: 808 sq. ft.



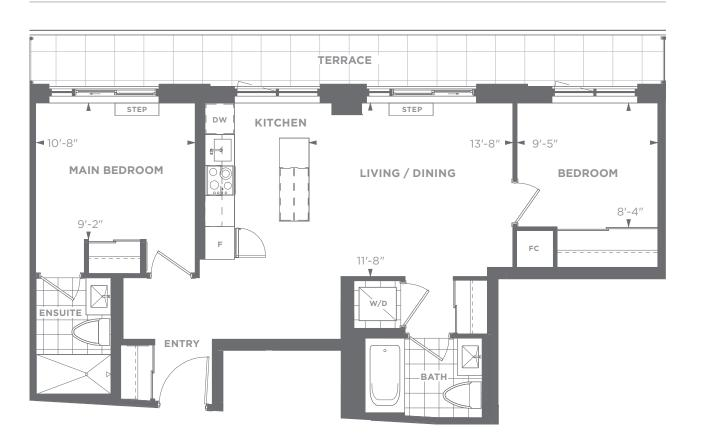


### 12-T

2 Bedroom Suite Area: 819 sq. ft. Outdoor Area: 145 sq. ft. Total Area: 964 sq. ft.







#### **WEST TOWER**



LEVEL 11






### 31-A

2 Bedroom Suite Area: 825 sq. ft. Outdoor Area: 146 sq. ft. Total Area: 971 sq. ft.









LEVEL 2 SUITE AREA: 825 sq. ft. OUTDOOR AREA: 145 sq. ft. TOTAL AREA: 970 sq. ft.









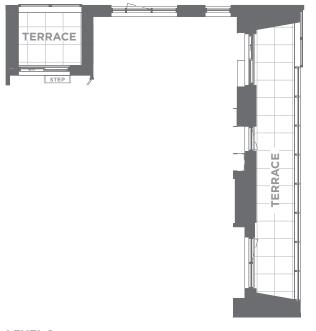
### 29-A

2 Bedroom Suite Area: 840 sq. ft. Outdoor Area: 202 sq. ft. Total Area: 1,042 sq. ft.

WHOLE LIFE CARBON IMPACT
71.9
tonnes CO2







LEVEL 2 SUITE AREA: 840 sq. ft. OUTDOOR AREA: 198 sq. ft. TOTAL AREA: 1,038 sq. ft.







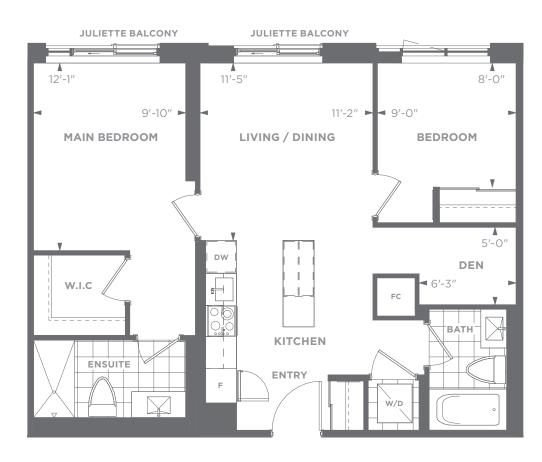


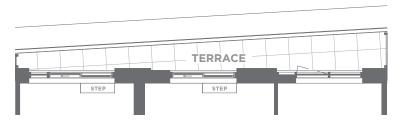
### 24-C

2 Bedroom + Den Suite Area: 813 sq. ft. Outdoor Area: 0 sq. ft. Total Area: 813 sq. ft.









LEVEL 4 SUITE AREA: 813 sq. ft. OUTDOOR AREA: 82 sq. ft. TOTAL AREA: 895 sq. ft.





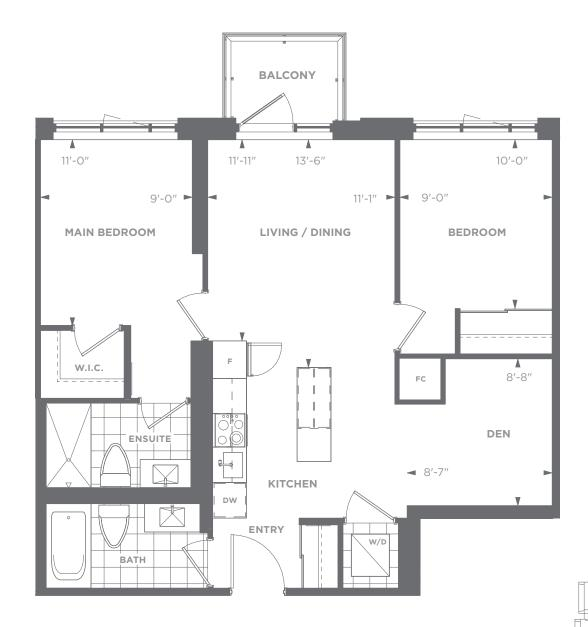


### 11-B

2 Bedroom + Den Suite Area: 851 sq. ft. Outdoor Area: 31 sq. ft. Total Area: 882 sq. ft.

WHOLE LIFE CARBON IMPACT
72.8
tonnes CO2







**EAST TOWER** 

LEVEL 9-10



### 11-T (BF)

2 Bedroom + Den Suite Area: 851 sq. ft. Outdoor Area: 147 sq. ft. Total Area: 998 sq. ft.

WHOLE LIFE CARBON IMPACT
72.8
tonnes CO2







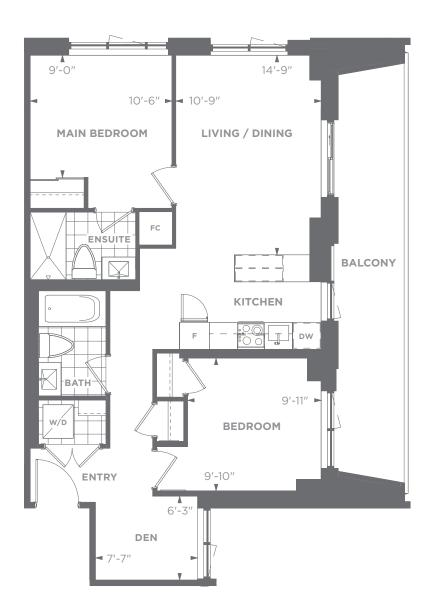



### 26-A

2 Bedroom + Den Suite Area: 877 sq. ft. Outdoor Area: 156 sq. ft. Total Area: 1,033 sq. ft.









LEVEL 2 SUITE AREA: 877 sq. ft. OUTDOOR AREA: 154 sq. ft. TOTAL AREA: 1,031 sq. ft.







## **Daniels**

### **CONDO TOWNS**

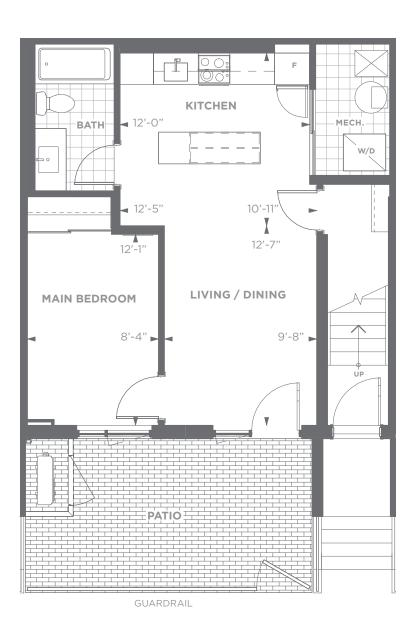
An EcoUrban Community

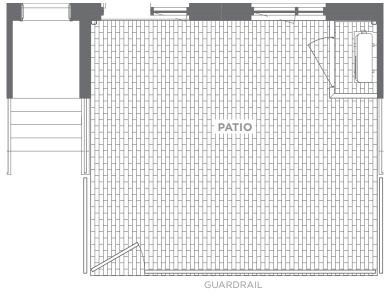
### A

1 Bedroom Suite Area: 546 sq. ft. Outdoor Area: 179 sq. ft. Total Area: 725 sq. ft.

**WHOLE LIFE** CARBON IMPACT tonnes CO<sub>2</sub>







**PATIO** 

GUARDRAIL

PATIO CONDITION FOR UNITS 130, 131 & 137

SUITE AREA: 546 SQ. FT. **OUTDOOR AREA: 285 SQ. FT.** TOTAL AREA: 831 SQ. FT.





#### **CONDO TOWNS**





### **Daniels**

## MPV2

### **CONDO TOWNS**

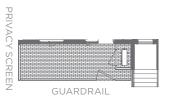
An EcoUrban Community

### В

2 Bedroom Suite Area: 635 sq. ft. Outdoor Area: 210 sq. ft. Total Area: 845 sq. ft.

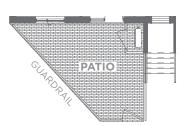
**WHOLE LIFE CARBON IMPACT** tonnes CO<sub>2</sub>





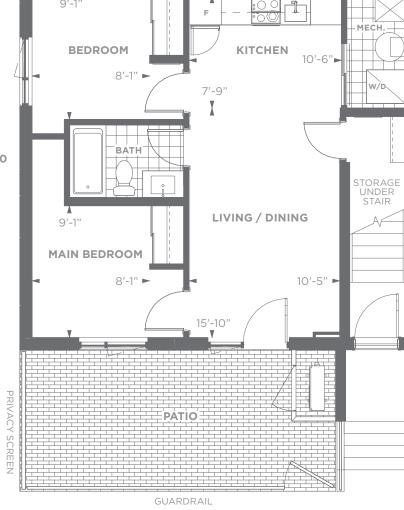
PATIO CONDITION FOR UNIT 139, 142, 143, 146, 147, 154 & 160

SUITE AREA: 635 SQ. FT. **OUTDOOR AREA: 152 SQ. FT.** TOTAL AREA: 787 SQ. FT.



**PATIO CONDITION FOR UNIT 138** 

SUITE AREA: 635 SQ. FT. **OUTDOOR AREA: 230 SQ. FT.** TOTAL AREA: 865 SQ. FT.





**PATIO CONDITION** FOR UNIT 129

SUITE AREA: 635 SQ. FT. **OUTDOOR AREA: 285 SQ. FT.** TOTAL AREA: 920 SQ. FT.

**BEDROOM WINDOW CONDITION FOR UNITS 125 & 135** 

SUITE AREA: 635 SQ. FT. **OUTDOOR AREA: 210 SQ. FT. TOTAL AREA: 845 SQ. FT.** 

**PATIO & BEDROOM** P1 EXIT STAIRS WINDOW CONDITION **CONDITION FOR UNITS 101, FOR UNITS 132 & 136** 

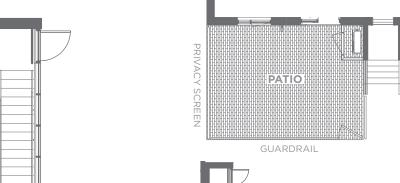
120 & 128

SUITE AREA: 635 SQ. FT.

TOTAL AREA: 845 SQ. FT.

**OUTDOOR AREA: 210 SQ. FT.** 

SUITE AREA: 635 SQ. FT. **OUTDOOR AREA: 285 SQ. FT.** TOTAL AREA: 920 SQ. FT.



**PATIO AND P1 EXIT STAIRS CONDITION FOR UNIT 153** 

SUITE AREA:635 SQ. FT. **OUTDOOR AREA: 150 SQ. FT.** TOTAL AREA: 785 SQ. FT.

#### **CONDO TOWNS**

PATIO





## Daniels MP 2

### **CONDO TOWNS**

An **EcoUrban** Community

### AA

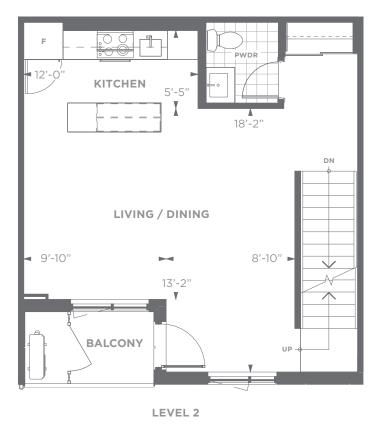
2 Bedroom Suite Area: 1,185 sq. ft. Outdoor Area: 88 sq. ft. Total Area: 1,273 sq. ft.

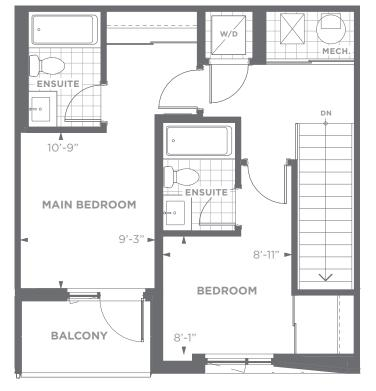
WHOLE LIFE CARBON IMPACT

31.3

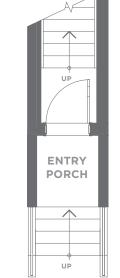
tonnes CO<sub>2</sub>







LEVEL 3



**ENTRY AT LEVEL 1** 

**CONDO TOWNS** 



LEVEL 2-3



### **Daniels** An EcoUrban Community

### **CONDO TOWNS**

### BB

3 Bedroom Suite Area: 1,346 sq. ft. Outdoor Area: 100 sq. ft. Total Area: 1,446 sq. ft.

**WHOLE LIFE CARBON IMPACT** tonnes CO<sub>2</sub>









LEVEL 2

LEVEL 3

LEVEL 2

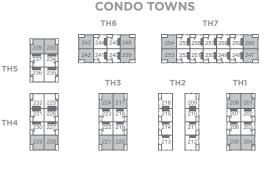
**ENTRY** PORCH

**ENTRY AT LEVEL 1** 

LIVING/DINING & BEDROOM 2 WINDOW CONDITION FOR UNITS 225, 232, 235, & 236

SUITE AREA: 1,346 SQ. FT. **OUTDOOR AREA: 100 SQ. FT.** TOTAL AREA: 1,446 SQ. FT.

LEVEL 3



LEVEL 2-3

