
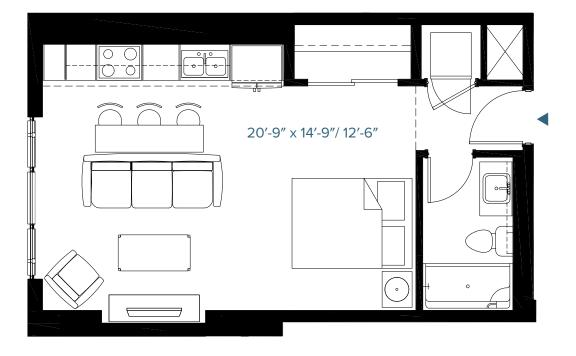
COCO

UNIT AREA 461 - 464 SQ FT 1 BED | 1 BATH







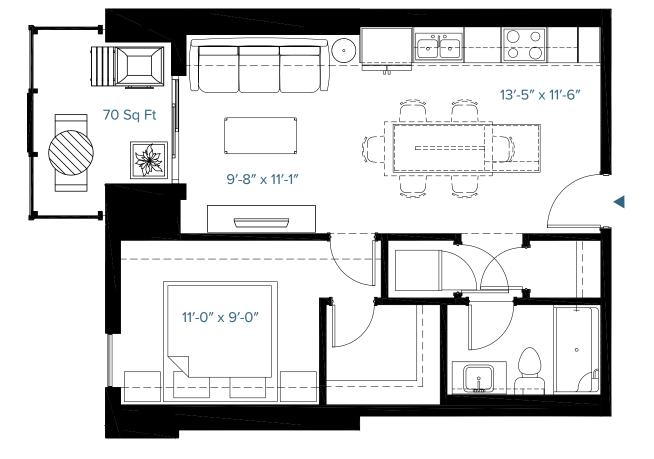


BELLE

UNIT AREA
586 SQ FT
1 BED | 1 BATH







BELLE 1

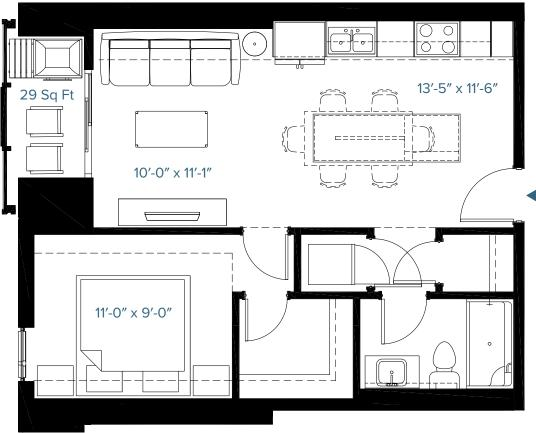
UNIT AREA
586 SQ FT
1 BED | 1 BATH

Second Floor Only

RMS 508 SQ FT UNIT B1






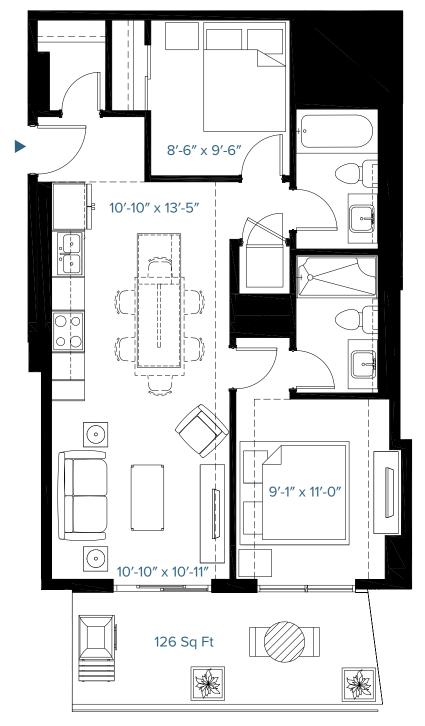


EDEN

UNIT AREA
749 SQ FT
2 BED | 2 BATH



Sovereign




Actual floor plan, elevation, and square footage may not be exactly as shown. Square footage is measured to Alberta Building Code (ABC) regulations. Builder reserves the right to make changes without notice. E&OE.

DUKE

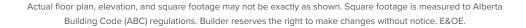
UNIT AREA

973 SQ FT
2 BED | 2 BATH

RMS 843 - 845 SQ FT UNIT D







ABBY 1

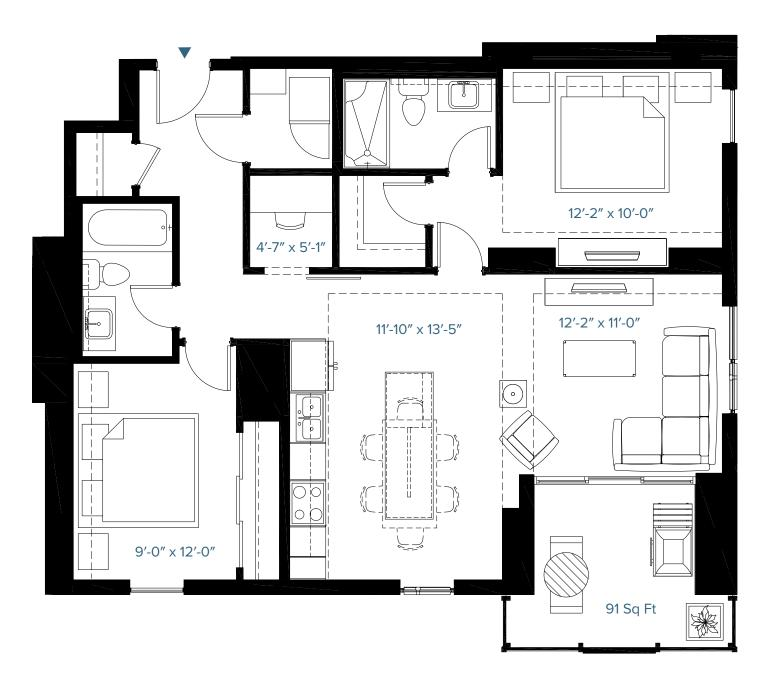
UNIT AREA

1,059 SQ FT

2 BED | 2 BATH

RMS 916 SQ FT





ABBY

UNIT AREA

1,068 SQ FT

2 BED | 2 BATH





