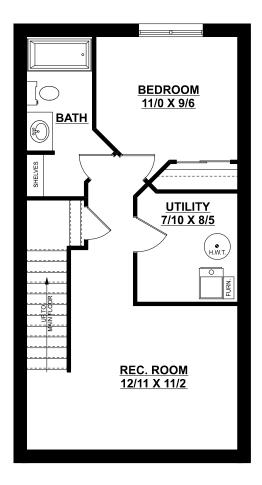
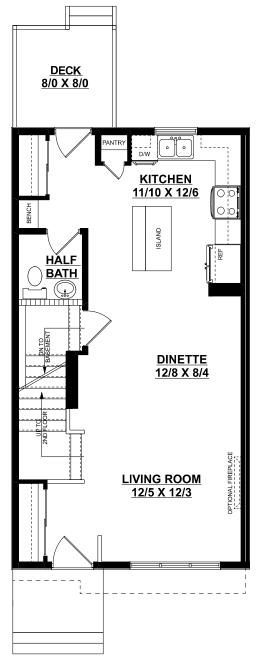
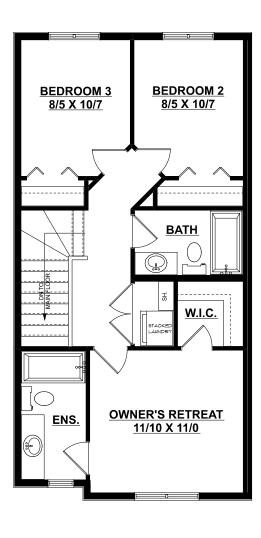
## Bentley

1207 sq. ft.

3 bedrooms + 2.5 bathrooms







OPTIONAL BASEMENT PLAN 411 SQ. FT. MAIN FLOOR PLAN 612 SQ. FT. SECOND FLOOR PLAN 595 SQ. FT.

